



Wow! I've just received a message from China. Let's find out how the children make a difference there. Make a difference

Hi, everyone! My name's Mei and I live in Shanghai, a city on the east coast of China. Last month, my class learnt abo



my class learnt about a school in the countryside that didn't have any sports equipment, so we decided to help. We collected old games and toys and sold them at the school fair. Then we used the money to buy some new sports equipment for the rural school. Here are some photos of the things we bought and some photos of the sports my classmates love doing in their free time. I hope you like them.

0

Look at Mei's photos. Whole Class Answer the questions.

1 Which sports equipment have you used?

- 2 What did you do with it?
- 3 Which sport looks the most fun? Why?
- 4 Which sports do you enjoy doing?

2 Look and match with photos 1–12. Listen, check and repeat.

> archery gymnastics fencing athletics water polo trampolining martial arts net rope racket hoop crash mat

- 3 Listen and do the vocabulary quiz.
- 4 Withinking skills How do the words connect?

tennis / badminton fencing / archery hoop / net water polo / volleyball gymnastics / martial arts

You need a racket to play tennis and badminton.

Objectives In this unit, I will ...

- learn the names of sports and hobbies.
- ask and answer questions about sports and hobbies I've tried.
- > learn about China and the history of kung fu.
- talk about how long I've done sports and hobbies.
- read and write a magazine article about a famous person.
- ➤ have a conversation about sport.
- ▶ learn how to achieve my goals.










(6)

Key learning outcomes: identify and say the names of sports and equipment; talk about activity equipment and rules Vocabulary: outdoor activities and equipment





5





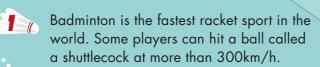
 \bigcirc

Thinking skills Read the rest of Mei's message. Which fact do you think is untrue?

BADMINTON fun facts



My favourite sport is badminton. Here are some amazing facts about this sport. Can you guess which one is untrue?



There are more people in the world who play badminton than basketball.



A badminton player can run more than 10km on the court in just one match.

5 Badminton is played with a shuttlecock. A shuttlecock has got 16 feathers on it. The best feathers come from the left wing of a goose.

> In the past, the Chinese played a version of badminton called Ti Zian Ji. However, they didn't use rackets to hit the ball. They used their feet.





Answer: number 4 is untrue. A badminton player can run over 2km in a match.

6 💭 Communicate Ask and answer about sports.

What equipment do you need to play volleyball?

What are the rules?

(You need a net and a ball.

You must pass the ball to your teammates and hit it over the net.

2 Lesson 2 Grammar

Describe the photo. Do you know the name of this activity? Read and listen to find out.





No. They'll use it to play tug-of-war. It's a traditional sport in China. Look!

That looks great fun. Have you ever played tug-of-war?



Really? When did you play it?

I played it at a camp last summer. My team lost, but we didn't mind.

What other traditional Chinese sports and games have you tried?

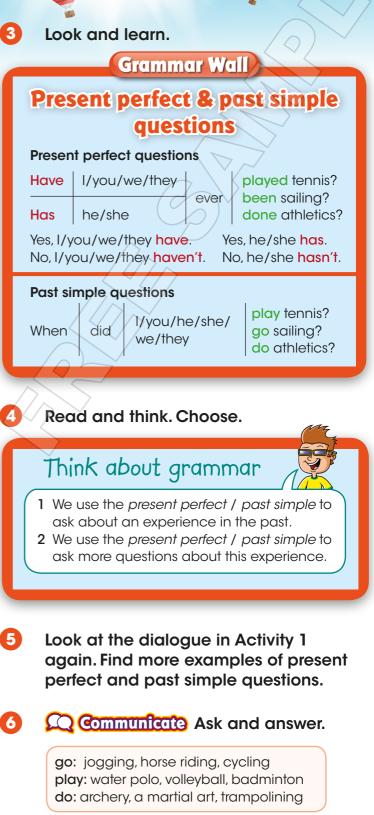
I've played chess and I've done kung fu, too.

Kung fu! But that's a violent sport, isn't it?

Not at all. There's some information about kung fu on my class wiki. I'll send it to you.

again and correct the sentences.

- 1 Tug-of-war is a modern Chinese sport.
- 2 Mei played tug-of-war two years ago.
- 3 Mei has tried five traditional Chinese sports.
- 4 Mei thinks that kung fu is violent.





Key learning outcomes: use the present perfect and past simple to make questions Grammar: present perfect and past simple questions



Lesson 3 Culture around the world

G

Mei sent me this information from her class wiki.

Thinkingskills whole class Read and discuss.

Before you read



- What can you see in the photo on the right?
- What do you know about this sport?
- Do you think it's difficult to do? Why? / Why not?
- Would you like to try it? Why? / Why not?

Listen and read. 📎



HISTORY

About 1,500 years ago, Chinese monks started using kung fu for self-defence and to protect their temples. The most famous monks lived in the Shaolin Temple where they trained their bodies and minds to help people and to understand the world around them. Nowadays, Shaolin monks travel all around the world to demonstrate their kung fu skills. They have also appeared on television and millions of people have seen their amazing strength and flexibility.

STYLES

Shaolin monks divide kung fu into five styles which are based on the movements of animals. The most powerful and energetic style is the dragon. The tiger style helps develop strength and the leopard style develops power and speed. The snake style develops flexibility and the crane style develops balance and fast foot movement. All five styles develop discipline and self-control.

TRAINING

Kung fu

Children can begin training with the Shaolin monks when they're about six years old. They get up at five o'clock in the morning to exercise and go to bed at nine o'clock in the evening. Trainee monks aren't allowed to play computer games and their diet is only rice and vegetables. However, they can play football in their free time and they're brilliant players.

Kung fu

hard work.

NOUN / kan 'fur/

Kung means skill and

fu means man. When

skill achieved through

we put these words

together it means



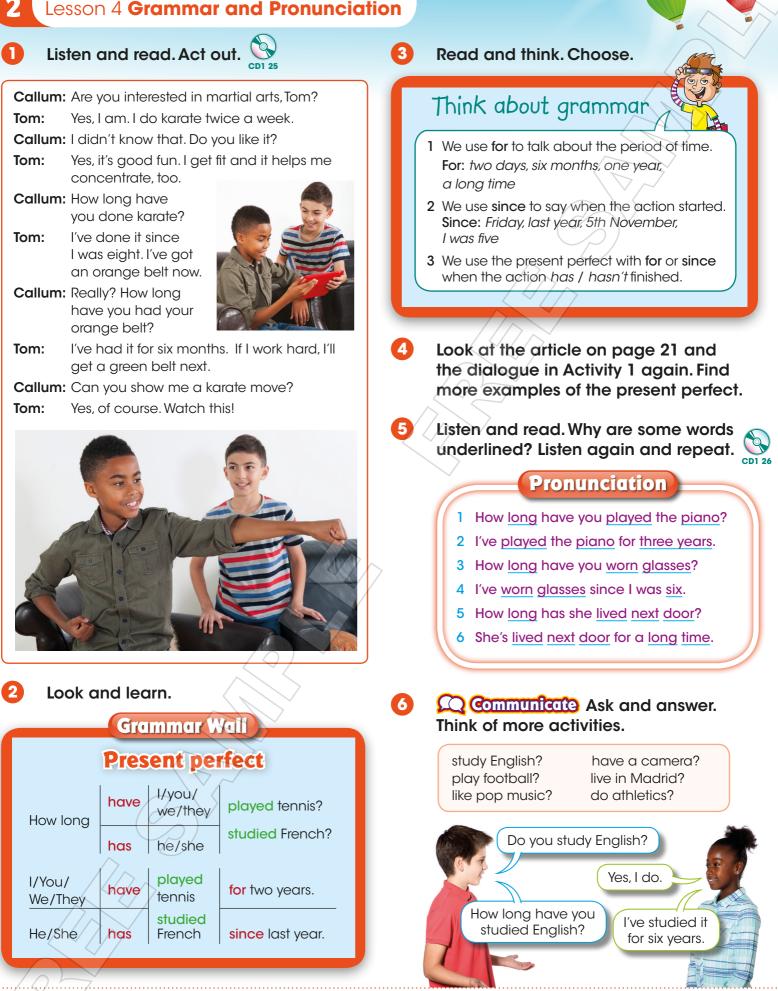
After you read

Go to page 18 in your Activity Book.

Values

- What do all five kung fu styles develop?
- Why is it important to have self-control?
- What makes you feel angry?
- How can you control your temper?

Key learning outcomes: read a story with a cultural focus; listen for specific information Values: the importance of self-control



Key learning outcomes: practise rhythm and stress patterns in present perfect sentences

Grammar: present perfect

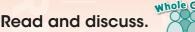


How long has she sung in a choir?

She's sung in a choir since she was ten.

2 Lesson 6 Reading

Before you read



- Are you interested in reading about the lives of famous people? Why? / Why not?
- Where can we find out information about them?
- Which famous people have you read about in magazines? What did you find out?

2 Look at the photos. Why do you think this person is famous? Read and find out.

My favourite Sports star

Gisela Pulido is an incredible kitesurfer. She can travel across the waves at more than 40km/h and jump ten metres into the air before landing in the water again.

Reading tip!

Look at the pictures before you read. Try and guess what they show.

Gisela was born in Barcelona in 1994 and from a young age she loved sports. She began having kitesurfing lessons when she was eight, and in 2003 she entered the European Junior Championship and won first place in the under-14 category. After that, her family decided to move to Tarifa in the south of Spain so she could combine training with her school work. In the summer holidays, she travelled all around the world to compete in international kitesurfing competitions. When she was only ten, Gisela became the youngest kitesurfing world champion and since then she's been the world champion ten more times.

Gisela is still one of the best kitesurfers in the world.



Literacy

She's hard-working and selfconfident and she loves her sport. She also loves new challenges. She's raced a ferry in the Mediterranean Sea and she's sailed the enormous waves in the south of Australia.

Now, there is a Gisela Pulido kitesurfing school in Tarifa, with a shop that sells great kitesurfing equipment.

I think that Gisela is an amazing sportswoman and I'm sure that she'll win a lot more competitions in the future. You can follow Gisela on many social media sites.

Written by Samantha Owen (aged 14)

After you read

What do you think?



- Do you think Gisela is an interesting person? Why? / Why not?
- Which information in the article is the most interesting?
- Would you like to find out more information about Gisela? What would you like to know?

Go to page 21 in your Activity Book.

Key learning outcomes: read a magazine article for general understanding; scan an article for specific information; discuss the article's main featured person

Text type: a magazine article

Lesson 7 Writing

whole Class

Investigate a text

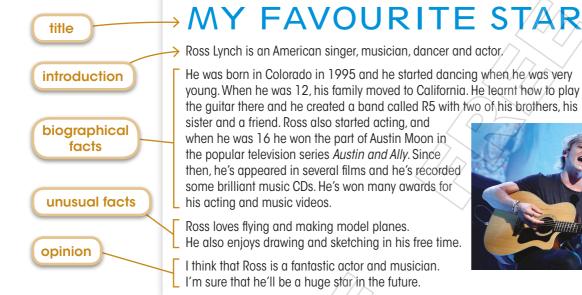
Read the information. Write two open and two closed questions about Ross Lynch.

It's a good idea to make a list of questions before you research a person.


Closed questions have got two possible answers: yes and no. **Does Gisela live in Tarifa?**

Open questions have got different possible answers. Why does Gisela live in Tarifa?

Read the article. Does it answer your questions?



Written by Jodie Allen (aged 12)



Discuss a text

Read the article again. Answer the questions.

- 1 What's the title?
- 2 What do we find out in the introduction?
- 3 Which facts are in the second paragraph?



- 4 Which facts are in the third paragraph?
- 5 What's the writer's opinion?
- 6 Why is there a photo?

Writing skills: Extreme adjectives

We use extreme adjectives to make texts more exciting and more interesting to read:

good – brilliant, fantastic, amazing

surprising – astonishing interesting – fascinating

big - huge, enormous, massive Remember that we can't write very before an extreme adjective.

Look at both articles again. Find examples of extreme adjectives.

Plan and write a magazine article about a famous person on page 22 in your Activity Book.

Key learning outcomes: identify and write open and closed questions; identify parts of an article; write a magazine article; use extreme adjectives



review learning and reflect on progress in the unit



(2)st Living in the world: achieving your goals

2