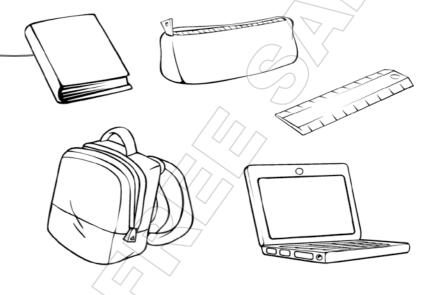


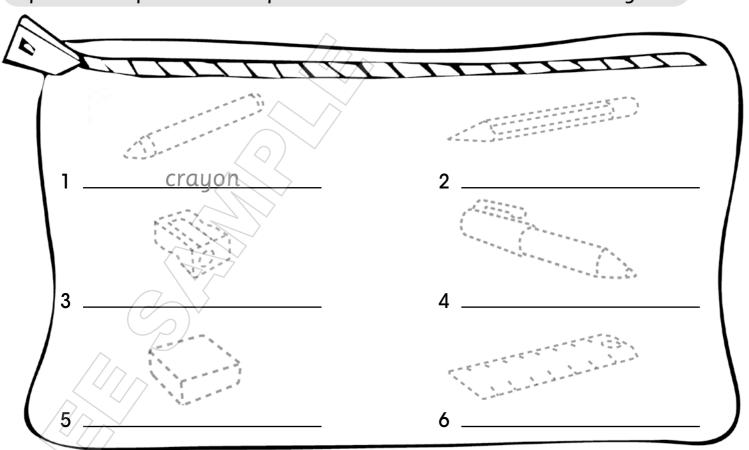


- 1 a blue book -
- 2 an orange pencil case
- 3 a brown ruler
- 4 a green school bag
- 5 a red computer



Trace and write.

sharpener rubber ruler pencil crayon pen









1 Where's my ruler?

2 Where's my sharpener?

3 Where's my book?

4 Where's my crayon?



It's here.

It's here.

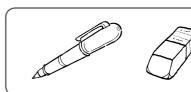
It's here.

It's here.

2 Talk Partners Choose and write a conversation. Act out.

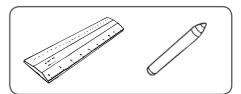
Oh no! Where's my _____?

It's here.



And where's my _____?

It's here, too. Look!




Thank you.

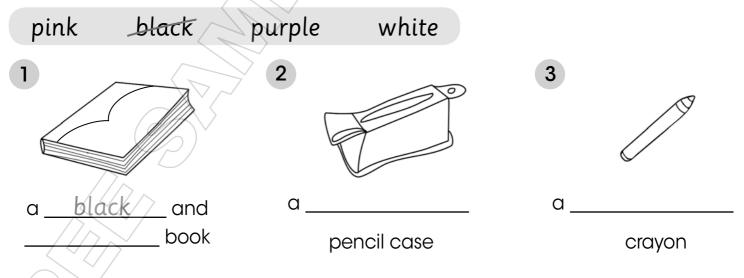


After you read

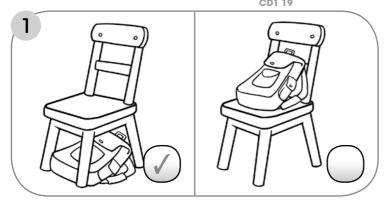
Remember the story. Look and number.

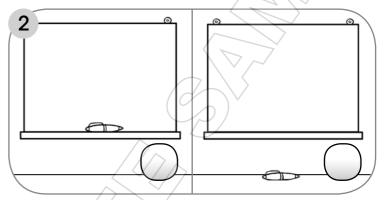



2 Colour the objects in the story. Write.

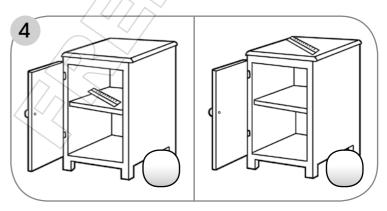


Listen and tick (/). CDI 19










Read and draw.





- 2 Put the computer on the desk.
- 3 Put the paper in the bin.
- 4 Put the school bag under the chair.
- 5 Put the crayon in the cupboard.

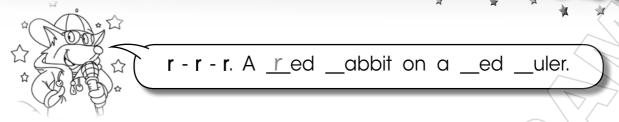





1 Lesson 5 Phonics

Write and say.


* Toby's tongue twister



Colour the words that begin with `r'. Say.



3 Colla Partners Play Fast finger! in pairs.



<u>Play Fast finger!</u>: Pupils play with their Talk Partner. Pupil A says a word and Pupil B points to the picture as quickly as possible. They swap roles and repeat. They continue playing until they have found all the words.





Listen and number. Say.

Teacher



We sing songs.



We listen to the head teacher.



We clap our hands.



We play music.



Think about your culture



What do you do at school?



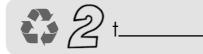
- 1 I listen to the head teacher.
- 2 I play music.
- 3 I sit on the floor.
- 4 I sing songs.











After you read


- Read and number.
- 1 Listen to others.
- 2 Put your hand up to speak.
- 3 Work quietly.
- 4 Sit down on your chair.
- 5 Walk in the classroom.
- 6 Tidy up your things.



Text type: A classroom poster



2 Look and colour the good children.











What's missing? Look, draw and write.


pen ruler sharpener crayon



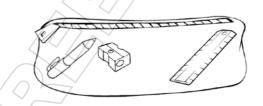
1 Where's my <u>ruler</u>?



2 Where's my




3 Where's my ______'



4 Where's my _____?

2 Match and write.

shelf pencil desk pencil case school bag computer



1 Put the ______ in the _____

2 Put the _____ on the _____.

3 Put the _____ under the _____

3 /



progress Use your traffic light. Listen to the teacher and point.

Key for Activity 3: 1. I can say the names of classroom objects. 2. I can ask Where's my pen?
3. I listen to the teacher and my friends. 4. I put my hand up to speak. 5. I tidy up my things.



What's missing in the school bag? Listen and circle.













2











3











4















What's in your school bag?

2



Read and tick (🗸). Draw, point and say.

1 book



2 snack



3 pencil case



4 water



5 ruler





3 th_____





Learning to learn

| L | .ook | Сору | | Cover and write | 1 |
|------------|----------------|----------|--------------|-----------------|---|
| 1 | book | | | | |
| 2 | pen | | | > | |
| 3 | rubber | | - | | |
| 4 | pencil | | _ | | |
| 5 Children | ruler | | | | * |
| 6 | crayon | | | | |
| 7 | sharpener | | | | I |
| 8 | , computer | <u> </u> | | | |
| 9 | school bag | | | | |
| 10 | pencil case | | | | |