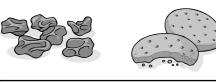


Let's eat!

0	Where do you k	keep these i	ngredients?	Look and write.
---	----------------	--------------	-------------	-----------------



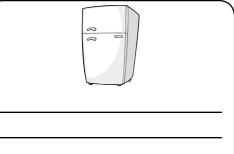


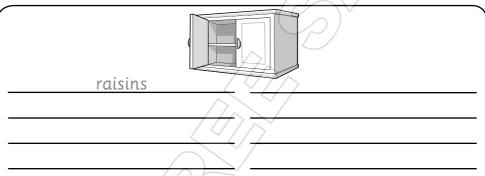























Talk Partners Look at the picture and write questions. Ask and answer.

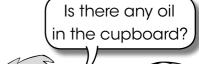


1	Is there any		, >
	•	$\overline{}$	-

2 Are)?

3		>	
	 7	7	







Yes, there is.



645-715-245-759-245-585-783-759

Complete the sentences in the grammar table.

butter a little They need needs need a few need 1 1 a lot of nuts. 2 You some 3 She raisins. cream.

Write the questions with How much or How many. Answer with a lot, a little or a few.



How many raisins do you need?

I need a few raisins.



_____ salt do you need?



__?



?

3 Talk Partners Work with a friend. Invent a conversation. Act it out.

Remember!

'a lot', 'a little',
'a few' go
before nouns

I'm going to make a cake.

Good idea. Can I help?

Yes, please. We need some <u>flour</u>

How _____?

How ______?

OK. It's going to be delicious!



177-849-715-269-389 195-153-457-245

After you read


Read	and	answer
NOGG	alla	aliowe!

1 What are the children making?
The children are making a Burfi cake.

2 What are the ingredients for the Burfi cake?

3 What's wrong with the cake?

4 Why is the cake salty? It's salty because



Listen and circle the eight mistakes. Listen again. Write the correct words.



Our Adventure Blog by Lily, Josh and Ravi

In this adventure, we make a Burfi pizza. First, we get the ingredients together. Josh chops the biscuits. Lily adds the water. Luke isn't paying attention because he's playing a computer game.

• Ravi passes the oil to Josh. We put the cake in the fridge. The cake tastes disgusting because it's sweet. Luke's friend comes to visit and she brings a chocolate cake. It's delicious!

1 <u>cake</u> 2 3 4 5 7 8

3 Thinking skills Read and complete. What do you think?

1 | like / don't like this story because _______.

2 My favourite frame is number ____ because _____.

3 My favourite character is ______ because _____

4 Would you like to make a Burfi cake? _____



177-245-153-715-231

0	Look, re	ead an	d write.



1 She <u>needs</u> to <u>chop</u> the carrots.



2 She _____ to ____ the water into the pan.



3 He to to



4 They _____ to ____ the onions.



the nuts and raisins.



the soup.

Order the words in the grammar table. Write the sentences.

1 What	do?	does	he	need to
2 do	What	they	need to	chop?
3 add?	she	need to	What	does
4 stir?	need to	What	they	do

1	What does he need to do?
2	
3	

3 Remember the song from Pupil's Book Lesson 4. Read and complete.

cook	Stir	chop	Mix	Then	First	green beans	tomatoes
First	/,\W	ve need	to get o	a pan. N	lext, we	th	e carrots.
	Se	me				, onions and	



we put them in the pan. After that, we need to add the water. Then, we heat it up.

Finally, _____ the ingredients all together. _____ it all the time.



177-495-637-585-231-245 333-153-389-715



2 Talk Partners Work together to cross the river.





Literacy Text type: a recipe

After you read

Read and order the recipe.

 a After that, mix a few chocolate chips with the chopped nuts in a bowl. b Then, pour a little raspberry sauce on the ice cream. c Next, add two scoops of chocolate ice cream and one scoop of vanilla ice cream to the dish. 	d Finally, add the cherries on top. e Then, add the cream. f First, break the biscuits into pieces. Put the biscuit pieces in the dish. g Next, sprinkle the nuts and chocolate chips on the ice cream.

Read and answer the questions.

1	What's the recipe for? A knickerbocker glory.		1
2	How many chocolate chips do we need?		- Carlo
3	How much raspberry sauce do we need?	1	-
4	What do we do first?		
5	What do we add last?		SCHOOL STATE



3 (me

Read and write. Ask and answer. 💭 Talk Partners

ı	what's your tayourite dessert?
	My
2	Can you name three different flavours of ice cream?

3	Do you prefer sweet or savoury food?
	Lorefer



Plan your writing

*	Literacy	Text type:	a	rec	jp	é
	Lileidcy	ievi iybe.	u,	160	, b	

	4 4 4 4 4 4
What are you going to make?	
What ingredients do you need?	
What equipment do you need?	
What's the preparation time?	
What do you need to do?	

2 Use your notes to write and decorate your recipe.

Recipe name:	
Ingredients:	Equipment:
•	
•	· · · · · · · · · · · · · · · · · · ·
•	
Instructions:	Preparation time:
First,	
Next,	
Then,	
After that,	,
Then,	
Finally,	

Share and check

Read your recipe with a friend. Write a tick (\checkmark) or a cross (X).			
I include the recipe name.	I include the preparation time.		
Linclude the ingredients and equipment	The instructions are in the right order		



Listen and tick (). CD1 25	
What does Luke eat first?	2 What does Luke add to his taco?
a pretzel	a peppers
o a taco	b cheese
a Belgian waffle	c onions
What does Luke add to his waffle?	4 What does Luke ask for with his falafel?
cherries, cream and nuts	a vegetables
strawberries, cream and nuts	b rice
chocolate chips, strawberries	c salad
2 Explore the Internet with your teach	cher. Do the New York web quest.
Explore the Internet with your teac	cher. Do the New York web quest.
Explore the Internet with your teac 1 What's the state fruit of New York?	ie in New York?
 Explore the Internet with your teach 1 What's the state fruit of New York? 2 What's the name of the famous statute 	ue in New York?
 Explore the Internet with your teach 1 What's the state fruit of New York? 2 What's the name of the famous statu 3 What's the name of the river that run 	ie in New York?

Find out more. Investigate museums in New York.
What's the MoMA? What can you see there?



Ready, Steady, Go!

Example 1 Work with a friend to do the quiz.

1	Name nine foods you can find in a cupboard.		the clock?
•	name nine 100as you can ina in a cappoara.	`	
	· 		
2	2 Name three foods you can find in a fridge.	77/	>
3	Read the answers. Write the questions.		.
		?	We need a few raisins.
		?	We need a little sugar.
		?	We need a lot of butter.
4	1 Complete the instructions.		
	N, he needs to m the butter, coconut of	and ro	aisins.
	T, she needs to a milk and sugar.		
	F, we need to hthe mixture.		
5	5 Where's Luke in this unit?		
6	Break the code to find out where Luke goes next.		
5	333-153-871-153-389-389		
•			

_	Thinking skills Think about your work in this unit. Read, circle and writ
/	My work in Unit 1 is excellent / good / OK.

My progress

Now I can

My favourite lesson in Unit 1 is ______

because







Teamwork

Read and match. Listen and check. Repeat.



What equipment do we need?

What flavour ice cream can we have?

What fruit can we add?

Do we need any other ingredients?

We can add cherries and grapes.

Yes. Let's add chopped nuts and cream.

We need an ice cream dish, a scoop and a spoon.

We can have lemon ice cream.

Listen and complete the notes. Which tip is the best? 2



Tips for working together in a team <u>Listen</u> to the other people in your team. 2 Make sure everyone has a turn to __ **3** Speak _____ 4 Don't _____ **5** Be _____





Let's write an ice cream sundae recipe!

Work in a group. Look at the questions and answers in Activity 1. Discuss and write your recipe.

_____ Fruit: _____ Ice cream flavour: Ingredients: Instructions: Equipment:



Ice cream sundae