

What are you like?

Read the clues and complete the puzzle. What's the mystery word?
Read the cides and complete the pazzle. What's the mystery word:

1 I do a lot of exe	rcise.
---------------------	--------

2 I shout a lot.

3 I'm always helping people.

4 I'm always making friends.

5 My books are on the shelf and my clothes are in the wardrobe.

6 I'm the opposite of number 3.

7 I'm the opposite of number 4.

8 There are clothes on the floor in my room.

9 I don't make a lot of noise.

			1	а	С	t	j-	V	e		
			2					∇	/		
		3				(0			•		
		•		4				/			
			5		7/	_					
6				^	~ <						
7					/>						
			8	\searrow							
	9							•		•	
			. 7								

Can you order the letters and find two more adjectives?

yalz _____ hys ____

2 Talk Partners Find out about your friend's family. Write questions. Ask and answer.

father mother brother sister friend cousin teacher aunt uncle grandma grandad



1 What's your like	e? My friend's is
2 What's like	9?
3 What's	?
4	?
5	?

The mystery word is __



Complete the sentences in the grammar table.

kind when were was he young was


						Z
1		tidy	when		was	young.
2 He	was	noisy	when			young.
3 You	were		when	you	were	·
4 They		active		they	were	young.

Order and write the questions. Match the questions and answers.

- 1 was / she / she / Was / tidy / when / young? Was she tidy when she was young?
- 2 young? / were / they / Were / kind / they / when
- 3 was / friendly / he / Was / when / young? / he
- 4 noisy / were / Were / you / young? / when / you

- No, he wasn't.
- Yes, she was.
- No, I wasn't.
- d Yes, they were.

Look and complete the sentences.



- 1 He was / quiet when he was young.
- 2 She was
- 3 They





After y	OIL	TOO	d
MILEIN	Uu	IIEU	u

	_	_		_
Read	and	order	the	sentences.
NOGG	MIIM	Oldel		30111011003.

a Suddenly, the museum attendant turns around.

b Lily didn't frighten Ravi and Josh. She frightened herself!

c Lily decides to play a trick on Ravi and Josh.

d The children arrive at the museum at six o'clock.

e The children start to explore the museum.

The children try to frighten each other with scary stories.



Listen and circle the eight mistakes. Listen again. Write the correct words.



Our Adventure Blog by Lily, Josh and Ravi

In this adventure, we go to a wax (festival). We go there at three o'clock and see lots of waxworks. First, we see Rafa Nadal. He's a football player. After that, we see Christopher Columbus, the famous singer. We tell scary stories before we go to school. Josh tries to play a trick on us, but it doesn't work very well because Ravi can see her hands. The museum attendant turns around suddenly and Lily is happy.

1	museum	2	3 _	4	
5		6	7 _	 8	

Thinking skills Read and complete. What do you think?

1	I like / don't like this story because	

2 My favourite frame is number ____ because ____

3 My favourite character is ______ because ____

4 Would you like to go to a wax museum?



Look,	read	and	write.



1 <u>get</u> a pet



2 _____ on a plane



a story



4 _____ to ____



5 _____



Order the words in the grammar table. Write the sentences.

			> \		
1 wrote a story	I	eight.	when	l	was
2 when	learnt to walk	ten months old.	was	She	she
3 five.	were	they	went on a plane	when	They
4 was	got a pet	He	three.	he	when

1	
2	
3	
4	

Remember!

Use the past simple of the verb.

3 (me)

Write about you.

start nursery school get a pet learn to walk move house go on a plane write a story

2

3

I started nursery school when I was three. What about you?









У

happy

ey

ee

ea

Speak and spell














2 Talk Partners Work together to cross the river.

How do you spell chimney?

C-H-I-M-N-E-Y.

That's right! We can move to the first step. Now it's your turn to choose a word.

OK. How do you spell key?

K-E-Y.





759-849-311-153-715



Literacy Text type: a biography

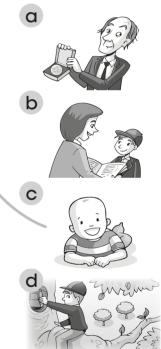
After you read

Read and circle.

- 1 Roald Dahl was born in *Scotland / Ireland / Wales* in 1916.
- 2 He hid his secret diary in a flowerbed / conker tree / bin in the garden.
- 3 He was very good at *Music / sports / Maths* at school.
- 4 The first book he wrote for children was James and the Giant Peach / Matilda / The Gremlins.
- 5 He loved chocolate cake / chocolate ice cream / chocolate.

2 Look at the biography on Pupil's Book page 24. Write the past of these verbs. Match.

- 1 be born He <u>was born</u> in Wales.
- 2 tell His mother _____ him stories.
- 3 write He _______jn_pencil on yellow paper.
- 4 hide He it in a tree.
- 5 win He ______ a few prizes for his books.





3 Order the letters and match.

- 1 ecrnok etre
- 2 ianrabgo closoh _____
- 3 grapbioyh _____
- **a** A school where children study and live.
- **b** The story of a person's life.
- **c** A large tree with big brown seeds.



Plan your writing



When were you born?				
When did you learn to walk?				
What were your first words?				
When did you learn to read and write?				
What were you like?				
2 Use your notes to write your autobiography.				

Q)
U
· [

Share and check

3 Read your auto	biography	with a friend. Write a tick (\checkmark) or a	cross (X)
The events are in order.		The information is in the past simple.	
I write about myself.		The speech is in inverted commas.	



759-153-495-783



Listen and complete the notes. CD1 43





- 2 Favourite sport:
- 3 Likes eating:
- 4 Children:
- **5** Personality: _____



Explore the Internet with your teacher. Do the Hawaii web quest.



- 1 How many main islands has Hawaii got? _
- 2 In Hawaii, family is very important. How do you say 'family' in Hawaiian?
- 3 How many letters are there in the Hawaiian alphabet?
 - 4 How many people live in Hawaii?
 - 5 What time is it in Hawaii now? _____
- Find out more. Investigate the Hawaiian language. What's your Hawaiian name?





Ready, Steady, Go!

Example 2 Cooperative learning Work with a friend to do the quiz.

1	Write the opposite of these adje	ectives.	the clock?
	friendly	lazy	kind
	untidy	noisy	confident
2	Remember Pupil's Book Lesson She		like when she was young?
3	Name three things you did whe	en you were young.	
4	When did you learn to walk?		
5	Write the past simple of these ve	rbs. Circle the regular verbs in	blue and the irregular verbs in red.
	go	get	start
	learn	move	write
6	Where's Luke in this unit?		
	Break the code to find out when		
3	195-153-585-153-231-	153	
		V	

Λ.	Thinking skills Think about your work in this unit. Read, c	ircle and write.
	My work in Unit 2 is excellent / good / OK.	
My progress	NowLean	
	My favourite lesson in Unit 2 is	WELLO

because ____



Can you beat



Planning a presentation

Read and	match Listen	and check. R	eneat
Keda ana	maich. Lisien	and check. K	epeui.



- 1 What is long is your presentation?2 How photos have you got?
- 3 Who the topic?
- 4 How many is the presentation for?
- 5 Where are you going to look for information?

Listen and complete the notes. Which tips are the most important?



- 1 Choose a <u>topic</u> you are interested in.
- 2 Know your audience. Who is the presentation for?
- 3 Use newspapers, libraries and the ________to research information.
- 4 Make _____ and then write the presentation.
- **5** Make sure it isn't too _____.
- 6 Add ______ to your slides.







Let's plan a presentation now!

3 Choose a topic. Make notes for your presentation.

people

free-time activities

animals