My clothes

Order and write the words. Match.

1	gingglesleggings	
2	opt	
3	leslabab obots	
4	nacgidar	



5 nejas

6 loop hisrt

7 tashtwiser

8 telb

2	Read a	nd comple	ete the d	definitions.
---	--------	-----------	-----------	--------------

1 Girls wear _____ on their feet and legs when it's cold. They can be different colours. 2 You wear a _____ over a shirt or T-shirt. It hasn't got any sleeves. around their neck. It's long and thin. **3** Boys wear a _____ 4 You wear a when you do sport. It's got a top and bottom part. 5 You wear a belt ___

Read and remember the grammar in the lesson.

I like wearing casual clothes. I love / like / hate / don't mind wearing a tie.

Read and answer. Ask and answer.





1 Do you prefer wearing bright or dark colours?

2 Which clothes do you love wearing?

6 You wear leggings ___

3 Which clothes do you hate wearing?

Read and circle the correct tense.

Present simple & present continuous



- 1 Nico always wears / is wearing a helmet.
- 2 My friends often do / are doing sports in their free time.
- 3 I like / am liking skiing.
- 4 It isn't snowing / doesn't snow at the moment.
- **5** Do you *swim / are you swimming* every Saturday?
- 6 I wear / am wearing goggles now.



2	Complete the sentences. Use the present simple or the
	present continuous.

-			/ <
1	(get up) at eight (oʻclock every day.	
2 What	you	(read) now?	
3 The children		(not speak) English	at the moment
4 I usually	(wear) a t	racksuit to do P.E.	
5 It	(not s	snow) in August in Englar	nd.
6 It	(rain)	this morning.	



Listen and complete the notes. CD1 9





Ice skating lessons


Day: (1) _____

Time: (2) at _____

Teacher's name: (3) __

Price per hour: (4) _

Clothing: must wear (5) ____ clothes and (6) _____



	^ .	
4	Read and answer. Ask and answ	MAK
	Redd/drid driswer. Ask drid drist	vei.





1	Which sport do you often do?
	What do you usually wear when you do this sport?

3 What are you wearing now? _____

After you read



1 What does George find on his clothes? He	
2 What does George see on the seeds? He	

3 What do people think of George's first invention? They _____

4 What does George invent ten years later? He ____

5 What's this material like? It's _____ 6 Where can you find Velcro now? You _____

Listen and complete Jess's story review. Write one word each time. Circle the correct number of stars.

A brilliant	An 1 called George de	LEAD N
idea	Mestral takes his dog for a walk through a	
	forest. After the walk, George finds some	
2 on h	nis clothes. He discovers that these have got	
lots of 3	_ and he uses this information to invent a new	
4 Ged	orge shows the material to people, but they don't like	e it. Later, he uses a material
called 5	to make the hooks. The story ends 6	years later when George
creates 7	Now people all around the world use this amaz	ring material. My favourite part is
the fact about 8		
Opinion: I think the story	r is really 9 and I give it 10	stars. ☆☆☆☆☆

3	Thinking skills	What do you think of the story?	
---	-----------------	---------------------------------	--

I give it ______ stars. ななななな

Find out about Switzerland with your family.

 1 Where's the country located?	




too & not enough

Read and circle the correct sentence.



- 1 He is too young. He isn't young enough.
- 2 He is too old. He isn't old enough.

Look and write the sentences.



- 1 (heavy) The box
- 2 (light) The box
- 3 (strong) The girl
- 4 (weak) The girl

Where's the stress? Write the words in the chart. Listen and check.



trousers cardigan uncomfortable umbrella fashionable uniform sandals bracelet pyjamas unfashionable

1 00	2 oOo	3 Ooo	4 oOoo
trousers		7	

🕾 Cooperative learning Work with a partner. Read and write.





- 1 Name three things that are too expensive for you to buy.
- 2 Name three vehicles that you aren't old enough to drive.
- 3 Name three places that aren't near enough to visit.
- For more grammar practice go to page 102.

Lesson 5 Vocabulary, Reading and Writing

Look and write the adjectives and clothes.



1 a long-sleeved top



2 a _____ skirt



3 _____ trousers



__ trainers



5 waistcoat



) _____



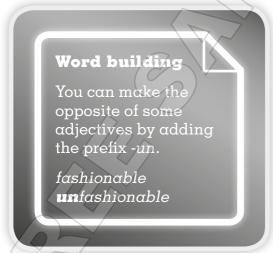


2 Read and complete. Write one word each time.

Hi. My name (1)	is Emma and Hive	e in Oxford. I'm eleven	years
old and I (2)	got an older	sister called Sue. My	sister
loves (3)	shopping and sh	e's really fashionable.	. In
this photo, she's we	earing a striped (4) _	and a pl	ain
(5)	. She's wearing a (6) _	of san	dals,
too. My sister pref	ers (7)	_smart clothes, but	l usually
(8)	sporty clothes. In thi	s photo, I'm wearing a	
(9)	_and a pair of (10)		_because
I'm going to play ba	sketball with my friend	ds.	



3 Read and learn.



Which six adjectives use *un*- to make the opposite? Write the words.

	comfortable	difficult	tidy	kind	healthy	fair	baggy	happy
1	comfortable	e		unco	omfortabl	е		
2								
3								
4								
5								
6								

After you read

Read the sentences and circle the correct words.

- 1 The hagfish slime is *sticky / smooth / rough* when it's dry.
- 2 The hagfish slime is clear / dark / white when it's wet.
- 3 The chemicals can remove bad smells / soap / the colour from some clothes.
- 4 The invisibility cloak stops people hearing / seeing / touching you.
- 5 The invisibility cloak bends light around / under / through a person.
- 6 The chemicals work on a rainy / windy / sunny day.

E	Read the definitions and find the words in the text	• /
1	This word describes a material that gets longer when you pull it.	stretc
2	This is a long coat that hasn't got any sleeves.	a

- 3 This is a mark on clothes, for example from chocolate.
- 4 This is a product that is used for cleaning your clothes.
- 5 This word describes a sock that has a bad smell.
- 3 Listen and complete the advert for a hagfish T-shirt.

ı	
	CD1 17

Be the first to buy	an amazing hagfish T-shirt.
Available in 1	amazing colours
Available in three different and 3	t sizes: 2 , medium

Soft, 4 _____ and very resistant

Easy to **5** _____

Special offer: One T-shirt costs 6 _____ pounds and

two T-shirts cost 7 _____pounds

To order, phone: 8 _____



4 Ecoperative learning Work with a partner. Design an advert in your notebook for one of the other materials from the text.

Material and clothes:	
Description:	
Special offer;	
Where to buy it:	

Develop your writing skills

- Write new sentences. Use and, also and too.
- 1 The material is soft. The material is strong. (and)

The material is soft and strong.

- 2 There's a pocket for a torch. There's a pocket for a notebook. (too)
- 3 This material is cheap. This material is good for the environment. (also)
- 4 The T-shirt is bright. The T-shirt is colourful. (and)



Plan your writing

2 Ex Cooperative learning Work with a partner. Plan a magazine article. Make notes.

	1 What's your amazing item of clothing?
2	2 Why is it special?
3	3 What's it made of?
4	4 What does it look like?
į	5 What's your opinion about it?
(6 What two questions can you ask the reader?
-	7 What's the title of your article?

- 3 Now write your magazine article in your notebook. Remember to start with the title and a question for the reader.
- 4 Dearning to learn Read your magazine article to a new partner. Then check your work together. Put a tick (/) or a cross (x).

My article has got an exciting title.

My article asks the reader a question at the beginning.

My article has got interesting facts and information.

My article has got an opinion.

My article uses linkers to add information.

,	
Complete the conversation. Use express	ions to show interest. Act out. 📿
What's your favourite item of clothing?	It's my jacket.
? What's it like?	It's long and it's got purple spots.
! What's it made of?	It's made of leather.
Prepare a conversation	
2 @Thinkingskills Make notes about you	r favourite item of clothing.
What it's like	When I wear it / them
	ourite item of Clothing
Why I like it / them	Where I bought it / them
Write questions to ask your partner.	
What's your favourite item of clothing?	
	}
Have a conversation	
Talk with a partner about your favourite item of clothing.	Remember! Show interest when your partner is speaking.
5 Reflect on the unit Read ar	nd complete the sentences.
I think that my work in Unit 1 is	
progress Now I can	
I can also	
In the next unit I want to practise	more.

1 Review Review U	
28 Cooperative learning. Work with a par	eview Review
Think about the new words in this u	
4	
2 Two things you wear to look smart:3 Three things you wear on a cold day:	
Write the opposites of the adjective	
baggy / plain /	
smart / long-sleeved /	comfortable /
3 Complete the sentences. Use the pr	resent simple or the present continuous.
go not eat like do make	
1 Peter's busy now. He his h	nomework.
2 I wearing comfortable cloth	
3 We often to the beach at th	
4 The children their lunc	
5 Be quiet, please. You too mu	
Write the time expressions in the ch	art.
usually at the moment now often never	this morning right now sometimes
Present simple	Present continuous
usually	
5 Complete the sentences. Use too a	nd not enough.
1 The sweater is too small.	3 The shirt is too baggy.
The sweater isn't big enough.	
2 The trousers aren't long enough.	4 The shoes aren't comfortable enough.
6 Look and order the letters. What's th	ie mysiery word?
TIGUT	s k
The mystery word is:	NEMA

Well done. Give me five!

Definition:

Developing your ideas

0	Listen and look. Wh	ich is the children's	design? Tick (🗸) the	e items of clothing.
1 4				
2				
3	33			
2	Listen again. Numb	er the sentences in	the order the childr	en say them.
a lag	gree with you.	d I pr	efer a patterned T-shirt.	CD1 19
b I thi	nk a dark colour is better	r. e Nov	w we need to choose the	socks.
c Whi	ich ones do you prefer?	f Hike	e these plain white ones.	
3	88 Cooperative lea a basketball kit. Ske		partner. Develop you	r ideas for
1 Who	at items of clothing do yo	ou want in your kit?		╟═╟═╟═╟═╟═╟
2 Do	you prefer plain or patter	rned clothes?		
3 Who	at colours do you like?			
	v can you make your des	sign special?		
4 HOW	v can you make your des	sign special?		
4	Share your ideas w	rith another pair. Lis	ten to their suggestic	ons. Do you want
	to make any chang			
	We want striped	shorts in our kit.	s that right?	