1 On sofori

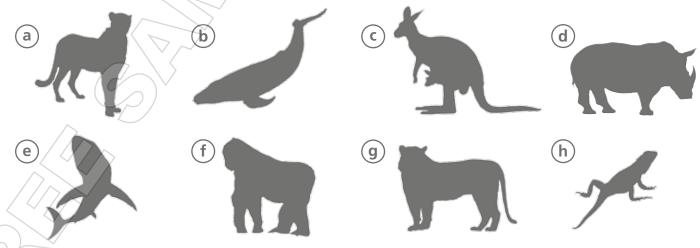
Lesson 1

- 1 (1) 1.13 Listen, look and point. Repeat. Read the words.
- 2 13 1.14 Listen and play *Spike's top three* game.



3 (1) 1.15 Listen, find and point. Say the *Animals* chant. Write the words in your notebook.


Example: a. cheetah



Play Watch out for the shark!



1) 1.16 Listen and point. Sing the What do they eat? song.



One cheetah, two cheetahs.
Do cheetahs eat meat?
Yes, they do.
Cheetahs eat meat.
I like meat too.

One gorilla, two gorillas.
Do gorillas eat meat?
No, they don't.
Gorillas eat fruit.
Nike fruit too.

2 11.19 Read the quiz and choose. Listen and check.

ANIMAL QUIZ

- Cheetahs eat / don't eat fruit and vegetables.
- 2 Crocodiles eat / don't eat meat.
- 3 Sharks eat / don't eat fish.
- H Rhinos live / don't live in Africa and Asia.
- 5 Kangaroos live / don't live in Australia.
- 6 Gorillas live / don't live in Poland.



- Sharks eat fish.
- Sharks don't eat fruit.
- 3 (1) 1.20 Read and match with your fingers. Listen and check. Ask and say.



- 1 Do whales eat fruit?
- (a) (No, they don't.
- ? Do sharks eat fish?

 ? Yes, they do.

X No, they don't.

- 2 (Do kangaroos eat meat?
- (b) Yes, they do.
- (Do lizards live in Poland?
- (No, they don't.
- Make the mini-flashcards. Play Memory.






1 (1) 1.21 Listen and read the story.























- 2 (1) 1.22 Guess Molly's idea. Listen and check.
- 3 (1) 1.23 Listen and repeat. Think and say.





The cheetah is the fastest land animal in the world.

- Think and write in your notebook. Say.
 - In South Africa, I want to see ...



- 1) 1.24 Listen and say the missing words.
- Read and match with your fingers. Say.
- 1 The Bugs are in ...
- 2 Whales don't live ...
- 3 Lizards eat ...
- 4 In the box, there's ...
- **5** The Bugs help a baby ...

- (a) in rivers.
- (b) cheetah.
- © South Africa.
- (d) insects.
- e a penknife.



Read and say: Yes, they do or No, they don't. Ask and say.






















4 Choose a picture and a type of food. Write the dialogue in your notebook.



• fish
• meat
• fruit
• vegetables

5 (1) 1.25 Listen, read and say the *Bug twister!*

In summer,
together by a river,
a tiger and a leopard
eat a nice dinner.





Do ... eat ...?

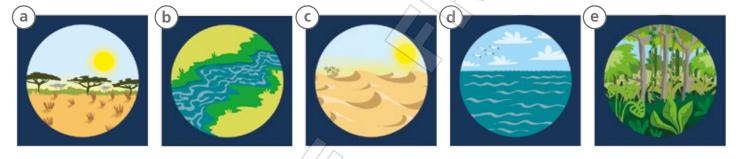


(1) 1.26 Listen, find and point. Repeat. Read the words.



1) 1.27 Listen, find and point. Say the Where do they live? chant. Write the words in your notebook.

Example: a. grasslands



They live in ..

- 1) 1.28 Listen and read. Find and point.
- Rhinos are very big. They live in the grasslands and the jungle. They eat plants.
- Sharks are fish. They live in the sea. They eat fish and meat.
- You can see kangaroos in Australia. They live in the desert and the grasslands. They eat plants.
- 4 Crocodiles live in rivers. They eat fish and
- meat. Crocodiles don't live in Europe.
- Read and say.
- Where do rhinos live?
- 2 Where do sharks live?
- Where do kangaroos live?
- Where do crocodiles live?












- ✓ They live in the sea.





Thinking skills THINDING SIMILARITIES

Lesson 6

1 (1) 1.29 Listen and read. Match with your fingers.







both = two animals all = three or more animals

- 1 They both live in the jungle.
- 2 They all live in the grasslands.
- 3 They both eat fish.
- 2 Look and think. Point and say.

Picture b. They all ...



Picture *a.* They both ...

3 Make the diagram and the cards. Mime.



Play Similarities.





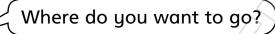


1 (1) 1.30 Listen and read. Choose your favourite activity.



Go hiking in the mountains.

2 (1) 1.31) Listen, read and repeat. Act out.



(I want to go to South Africa.

What do you want to do there?

I want to go kayaking on the river.





Make a *Discover Poland!* leaflet in your notebook. Say.

Visit the castle in Malbork.



ulture Club



- 1 (1) 1.33 Listen, find and point. Say the number. Repeat.
- Choose the words. Write the sentences in your notebook. Say.

lizards

tigers

whales

cheetahs

rhinos

gorillas

Example: 1. Cheetahs don't eat vegetables. 2. Gorillas eat fruit.



3 (1) 1.34 Ask and say: Yes, they do or No, they don't. Listen and check.



Yes, they do.



No, they don't.



4 (1) 1.35 Choose and say. Listen and check. Write the sentences in your notebook.

Example: 1. Rhinos live in the grasslands and the jungle.









grasslands

sea

jungle

desert

river

- **1** Rhinos live in the ... and the ...
- 3 Sharks live in the ...

Crocodiles live in ...

4 Kangaroos live in the ... and the ...



Go to Gary's picture dictionary on page 80.







- 1) 1.36 Listen, find and point.
- 2 Read, look and find. What's missing?



- **1** Find a boat.
- 2 Find a moth.
- Find number sixteen.
- 4 Find number fifty.
- 5 Find a small whale.
- 6 Find five lizards.
- 7 Find three rhinos.
- 8 Find a jungle.



3 Play I spy with Bugs eye.





2 What's the matter, Tiger?

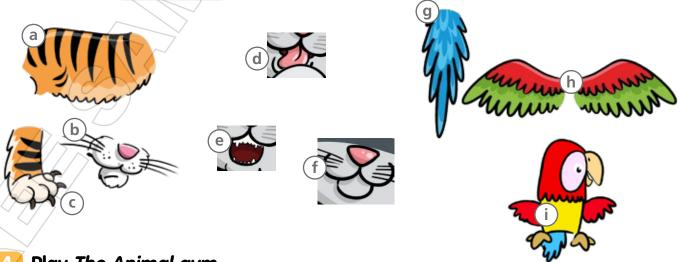
Lesson 1

- 1 (1) 1.38 Listen, look and point. Repeat. Read the words.
- 2 🕩 1.39 Listen and play *Spike's mime* game.



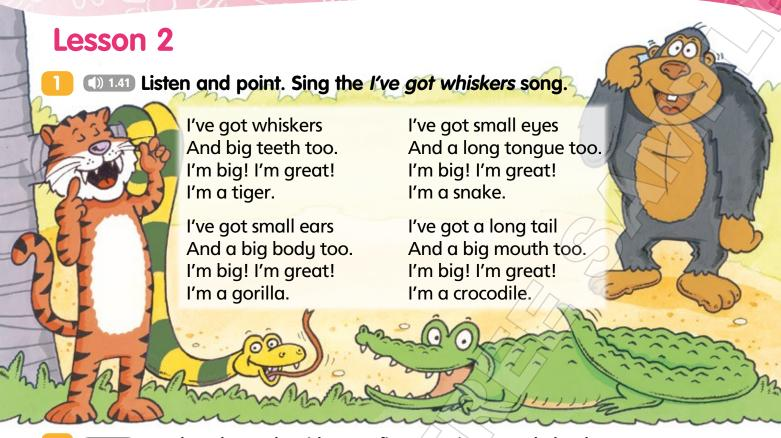
3 (1) 1.40 Listen, find and point. Say the Which animal is that? chant. Write the words in your notebook.

Example: a. body



Play The Animal gym.





2 🕦 1.44 Read and match with your fingers. Listen and check.



(a) (b)









3 (1) 1.45 Read and guess. Listen and check. Choose. Ask and say.



rhino kangaroo lizard leopard shark



- ? Have you got whiskers?
- ✓ Yes, I have.
- 🗷 No, I haven't.


Make the mini-flashcards. Play *Happy families*.








Let's read a story!






















- 2 (1) 1.47 Guess who Gorilla and Tiger see in the cave. Listen and check.
- 3 (1) 1.48 Listen and repeat. Think and say.





Tigers have got 30 teeth and dogs have got 42 teeth.

Think and write in your notebook. Say.

I'm scared of ...



- 1.49 Listen and respond.
- 2 Read and say *True* or *False*.
- **1** Gorilla and Tiger are in the jungle.
- 2 Gorilla is scared of a leopard.
- Tiger is scared of a crocodile.
- 4 Gorilla is scared of a snake.
- **5** Gorilla is scared of a storm.
- 3 Read, look and say.




4 Choose a picture. Write the sentence in your notebook.

5 (1) 1.50 Listen, read and say the *Bug twister!*



I've got ..., but I haven't got ..





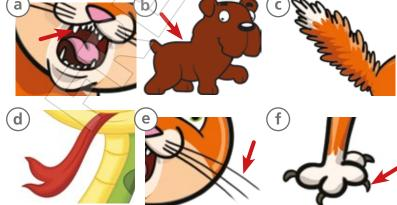
1) (1) 1.51) Listen, find and point. Repeat. Read the words.



2 1) 1.52 Listen, find and point. Say the *The cat* chant. Write the words in your notebook.

Example: a. strong





3 (1) 1.53 Listen, read and choose.

Look, it's not a lion! It's a dog. It's a chow chow from China. It's got short, thick legs and a big head. It hasn't got a pink tongue! It's got a black tongue.

It's a bat from Thailand. It's got two names: a flying fox and a fruit bat. It's got big, thin wings and ten toes with sharp claws. It hasn't got a tail.












- A Read and say *True* or *False*.
- The chow chow is from China.
- It's got thin legs.
- (3) It hasn't got a pink tongue.
- 4 The fruit bat hasn't got wings.
- **5** It's got sharp claws.
- 6 It's got a long tail.



1) (1) 1.54) Listen and read. Match with your fingers.









Thinking skills

- 1 A mouse and a hippo are different. A mouse has got a long tail, but a hippo has got a short tail.
- 2 A cheetah and a goat are different. A cheetah has got sharp claws, but a goat hasn't got claws.
- Look and think. Point and say.

A goat and a mouse are different ...



3 Make the animal shapes. Complete the drawings and say.



4 Play What's different?

My tiger has got a short tail, but your tiger has got a long tail.



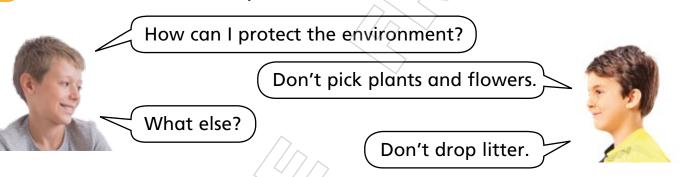


1 (1) 1.55 Listen and read. Match with your fingers.



PROTECT ANIMALSI PROTECT THE ENVIRONMENT! 1 Don't drop litter. 2 Don't start fires. 3 Don't pick plants and flowers. 4 Don't make noise. National Parks of Canada

2 (1) 1.56 Listen, read and repeat. Act out.



3 🕦 1.57 Listen, find and point.



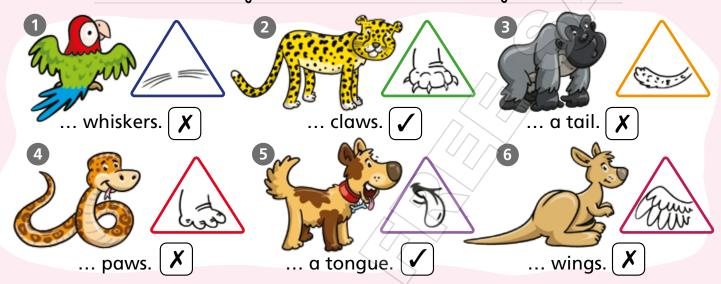
- Make a Protect the environment in Poland poster in your notebook. Say.
 - 1. Recycle paper.





- (1) 1.58 Listen, find and point. Say the number. Repeat.
- Write the sentences in your notebook. Say.

Example: 1. I haven't got whiskers. 2. I've got claws.



(1) 1.59 Ask and say: Yes, I have or No, I haven't. Listen and check.

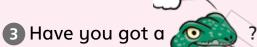
1 Have you got



Yes, I have.

No, I haven't.

2 Have you got





(1) 1.60 Choose and say, Listen and check. Write the sentence in your notebook.

Example: 1. It's got short legs.



- 1 It's got ... legs.
 - a) short
- (b)long
- 2 ... a strong body.
 - (a) It's got (b) It hasn't got



- 3 It's got a ... tail.
 - (a) thin
- (b) thick
- 4 ... sharp claws.

 - (a) It's got (b) It hasn't got



Go to Gary's picture dictionary on page 81.





- (1) 1.61 Listen, find and point.
- Read, look and find. What's missing?



- **1** Find a red coach.
- Find number forty.
- 4 Find two crocodiles.
- 5 Find a desert.
- 2 Find number twenty. 6 Find an animal with a black tongue.
 - **7** Find an animal with wings.
 - 8 Find an animal with a long, thin tail.



Find someone who needs help.



- Play I spy with Bugs eye.
- 1.62 Listen and repeat. Think and say.

