

IN THE PICTURE My things

Talk about your things

WORK WITH WORDS Categories

1 a RECALL Work in pairs. Write the name of the things in the photos. The words start with the letter (A–Z) on each photo. You have three minutes.

A - address ...

b 1.13 Listen and check your answers.

c Work in pairs. Ask and answer questions about the photos.

What's this in English?

It's a key / an orange.

They're jeans.

2 a Work in pairs. Write the words in Exercise 1a in the best categories.

Animals	Clothes	Food
		///
Games	Home	People
	address	
School	Technology	Transport
	(0)	

- **b** Compare your answers with the rest of the class.
- c 1.14 Listen and repeat the categories.
- 3 a Work in groups. Add other words to the categories.
 - b Make a class list. Which group has the most words for each category?

4 THE MOVING PICTURE Watch the video. Write the categories in the correct order.



Student A: spell a word from this lesson.
Student B: write it. Say 'stop' when you know it.

B - I - K ...

Stop! Is it 'bike'?

Yes, that's right. / No. Try again!



WRITE AND SPEAK

6 🚇 Work in pairs. Write your favourite word for each category in Exercise 2a. Then compare with your partner.

How do you say ... in English?

GO BEYOND



Do the Words & Beyond exercise on page 130.

READING World Wide Words

Read an article from a book

SPEAK AND READ

1 Work in pairs. Look at the words in the box. Then answer the questions.

bus café coffee hotel music radio taxi train

- 1 What are the words in your language?
- 2 Which words are the same or very similar in your language? Circle them.
- 2 Pillo Read the start of the article. What's an international word?

PHRASE BYTES

What's bus in our language? It's ... / I don't know. Café is the same / very similar in ... Train is different in ...



WORLD WIDE WORDS FOR KIDS

International words are the same or very similar in many different languages. With international words you can talk to people from different countries. Use these international words on holiday or with tourists in your city.

- 1 Take a taxi or metro. (Bus and train are similar in some languages, but they aren't international words.)
- 2 Find a wi-fi hotspot. Use the internet on your **telephone** to check emails, listen to the radio or watch music videos.
- 3 Go to a café or a bar. Drink tea or coffee.
- 4 Go to a restaurant. Eat a pizza with a salad.
- 5 Visit a museum, go to a park or watch a film at the cinema. Or stay in your hotel and watch a football match on television!







3 Read the rest of the article. Match sections 1-5 to the categories in the box.

> Drinks Food **Places** Technology **Transport**

Read the article again. Which words in Exercise 1 are international words?

REACT

5 Work in pairs. Choose your five favourite international words. Then compare with your partner.

GO BEYOND

Read the article again. Make a phrasebook of international words.

Transport: taxi, metro Technology: ...

>>> Talk about one or more things

READ >>> Grammar in context

1 Read Stella's list of likes and dislikes. Which of your likes and dislikes are the same?



SACIAL SCENE

LIKES 💆

- maths classes (We've got a great teacher.)
- the people in my drama group
- an ice cream on a hot day
- old jeans
- the internet

DISLIKES 📮

- big cities (They're really noisy!)
- the school bus (It's always full.)
- video games (boring! (2))
- sunglasses
- school lunches

STUDY

2 Complete the table with nouns from Exercise 1.

Plural nouns	
game >	
bo <u>x</u> > boxes	cla <u>ss</u> >
> bu <u>s</u> es	lun <u>ch</u> >
key > keys	city >
man > men	person >
woman > women	jeans >
See grammar database, page 12	20.

3 Complete with words from Exercise 1.

a/an, the	
We've got a great maths teacher.	
I like an on a hot day.	
The bus is always full.	
I like the people in my .	
The Old are my favourite clothes.	
I don't like the games.	
See grammar database, page 120.	

PRACTISE

4 Write the singular nouns.

S

5 Write the things in the photos.



6 Choose the correct options in the profile.

I'm from Washington. It's (1) a / the capital city of the USA. It's (2) a / the very big city. I love (3) the / - dinosaurs and I've got (4) a / the big poster of a T-rex in my room. I like (5) the / - video games too. I've got (6) a / an Xbox and (7) a / an PlayStation. My favourite sport is basketball. I play for (8) a / the school basketball team.

7 Complete the sentences with a/an, the or -.

1 I like - apples. 2 I don't like colour orange. 3 I take taxi to school. 4 I love internet. 5 I've got old phone. 6 I don't like pizzas.

WRITE AND SPEAK

8 a Write five sentences about you, three true and two false.

I'm	I've got
My favourite	I like / don't like

b Work in pairs. Say your sentences. Your partner says 'true' or 'false'.

LISTENING AND VOCABULARY It's a small world!


>>> Listen to a description of where things are from

WORK WITH WORDS Countries and nationalities

1 a 1.17 Work in pairs. Write the correct numbers in the table. Then listen and check.



Number	Country	Nationality
	Brazil	Brazilian
	Germany	Germ
	Italy	Ital
10.00	Japan	Japan
	South Africa	South Africa
	Turkey	Tark



2 Work in pairs. Think of something famous for each country. Then make a class list.

SPEAK AND LISTEN

3 a Work in pairs. Guess where Stefan's things are from. Use countries from Exercise 1.






LISTENING TIP

4

3

6

Before you listen, think: 'What do I know about this topic?' Use your answer to help you understand.



b 1.19 Stefan is talking about where his things are from. Listen and check your ideas.

- 4 1.19 Listen again and choose the correct answer.
 - 1 Stefan's from ...
 - **A** the UK. **B** Italy. **C** Turkey.
 - 2 Stefan says 'It's a small world' because his things are all from ...
 - **A** the same part of the world.
 - **B** different parts of the world.
 - **c** very far away.
 - 3 Where's Stefan's friend Ron?
 - A in London B in Tokyo C in New York

REACT

5 🕡 Work in pairs. Say where your things are from.

PHRASE BYTES

My jeans/sunglasses are from ...

Where's your T-shirt/bag from?

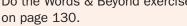
What's on the label?

It says ... on the label.

I don't know.

GO BEYOND


Do the Words & Beyond exercise



>>> Talk about the things around you

READ AND LISTEN >>> Grammar in context

1 120 Read and listen to the conversation. Write the names of the fruit.



Zoe: We need to buy fruit for lunch. **Anya:** OK. What about those bananas?

Zoe: I don't like bananas. But these apples are

nice.

Anya: They're very green. What's the name of those

red things?

Zoe: Those are grapes. They aren't my favourite

fruit.

Anya: And what's this?

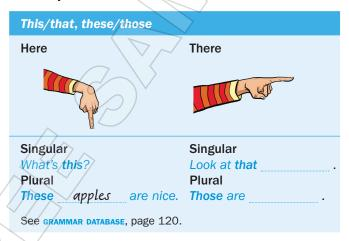
Zoe: It's a watermelon. But look at that fruit salad.

That's got lots of different fruit in it.

Anya: Yes. Let's buy fruit salad.

STUDY

2 Complete the table with words from Exercise 1.



PRACTISE

3 Complete the sentences with this, that, these and those.



1	like tho	se	T-shirts.
_2		blue	T-shirt's nice.
3	What about		sunglasses?
4 /	I don't like		bag.
5		jeans	s are cool.
6	Do you like		football shirt?

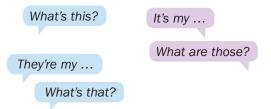
4 Complete the conversation with this, that, these and those.



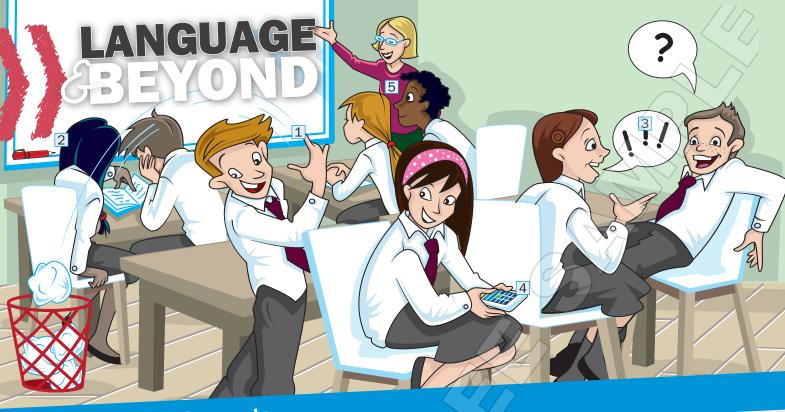
Zoe:	Wow! Look at this	stall.		
Anya:	Yes! I love (1)	those . W	hat are they	/
	called?			
Zoe:	Postcards. And (2)	s a really	old
	tennis racket!			
Anya:	What's (3)	in Eng	ish?	
Zoe:	It's a bowl.			
Anya:	It's nice. And wha	t are (4)	?	
Zoe:	They're sports car	ds. And (5)		is
	an album for the	cards.		

SPEAK

5 Work in pairs. Put your things on your desk. Ask and answer questions about them.



15



>>> Be a good classmate

SPEAK AND READ

- 1 a Work in pairs. Match the situations (1–5) in the picture to the descriptions (a–f).
 - b Do you do these things in class? Write never (0%), sometimes (50%) or always (100%). Then compare your answers with the rest of your class.
- a be noisy
- b help classmates
- c listen to the teacher
- d throw rubbish in the bin
- e use a phone
- f be quiet

DO

2 a Work in pairs. Write the things in Exercise 1a in the correct column. Can you add more things?

It's good to ... in class.

It's bad to ... in class.

- b Why are the things good or bad? Complete the sentences. Use your own words or the words in the box.
 - 1 You can/can't ...
 - 2 The teacher can/can't ...
 - 3 Other students can/can't ...
 - 4 The classroom is/isn't ...

hear other students hear the teacher clean and tidy understand the lesson

PHRASE BYTES

I'm / I'm not ...

It's important because ...

We need to ... more.

REFLECTION



If you're a good classmate, you respect the teacher and other students. When you're a good classmate, all the students in the class can learn.

REFLECT

- 3 Talk about the questions. Then read the REFLECTION POINT.
 - 1 Are you a good classmate?
 - 2 Why is it important to be a good classmate?
 - 3 What can you change in your class?

EXTEND

Work in groups. Choose a situation: with your friends or at home. Write two good things and two bad things for your situation.

It's good/bad to ...

SPEAKING Is it new?

>>> Describe things

SPEAK

Work in pairs. Match the adjectives to their opposites.

1 big a new2 old b horrible3 quiet c small4 nice d noisy

WATCH OR LISTEN

2 (121) Watch or listen to the scenes. What things do the people describe?

1

Becca: I can't find my **Kent:** What colour is it?

Becca: It's black and it's really (1) **Kent:** Is that it on the chair?

Becca: Yes, that's it.



3

Zac: What's your ... like?

Jiya: It's OK, but the neighbours are really

(5)

Zac: What about your room? Is it

(6) ____

Jiya: No, my room's very (7)



2

Jiya: Do you like Zac's ... ? They're

(2)

Becca: I know. They're Italian. They're very

(3)

Jiya: I think they're (4)



- 3 (D)1.21 Complete the conversations with the adjectives in Exercise 1. Then watch or listen again and check.
- 4 122 Listen and repeat the sentences from the conversations.

ACT

- 5 Work in pairs. Complete the tasks.
 - Choose a conversation from Exercise 2.
 - Write a similar conversation about a different thing.
 - Practise the conversation.
 - Present the conversation to other students. Don't read it.

PHRASEBOOK 1.23



Ask for a description of something

What colour is it?

What's / What are your ... like?

Is it big/small \dots ?

Describe something

It's black/red ...

They're Italian/German ...

They're very/really nice.

The neighbours are noisy/quiet ...

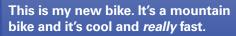
WRITING My things

>>> Write a description of a thing

SPEAK AND READ

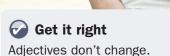
- 1 a Work in pairs. Look at the photos and describe them. Note the adjectives (big, blue, etc) you use.
 - **b** Read the descriptions. Do they use the same adjectives?

This is my favourite T-shirt. That's my name in Japanese on the front (Sara).





This is a great photo of Nele and Leni, the African elephants in my local zoo. Nele's the big one.



two elephants two Africans elephants

2 Read the tips in the HOW TO box. Then underline other adjectives in the photo descriptions.

HOW TO

write a description of a thing/

- Use am/are/is + adjective: it's cool.
- Use adjective + noun: my favourite T-shirt.
- Use really/very + adjective: really fast.

PRACTISE

- 3 Put the words in order to make sentences.
 - 1 phone. / my / is / This / new
 - 2 nice / are / sunglasses. / really / These
 - 3 of Japanese / This / collection / my / comics. / is
 - 4 very / My / fast. / isn't / computer
 - 5 really / jeans / are / favourite / old. / My

PLAN

4 You're going to write descriptions for some pictures. Use the *Writing plan* to help you prepare.

WRITING PLAN

- 1 Choose three pictures.
 - Use photos of your things, or draw pictures of them.
- 2 Describe the things.
 - What colour are they? Are they old/new/big/small?
- 3 Use adjectives correctly.

 Read the tips in the HOW TO box.

WRITE AND CHECK

5 Write your descriptions. Then check them. Tick (\checkmark) the things in the plan.

SHARE

6 Swap your descriptions with other students. Choose your favourite picture and description.



VOCABULARY Categories

1 Complete the categories.

Yourilings	THE WEBSITE FOR YOU AND YOUR THING	s v
1	2	HOMEABOUT
a	h	PROFILE
3	4	• SEARCH YOUR THINGS
C	p	
5	6	
f	t	
7	8	75
g	t	

Countries and nationalities

- 2 Complete the countries and nationalities.
 - 1 Juliana's my Braz pen friend. She's from Rio de Janeiro in Braz
 - 2 These jeans are from Ital . Nove Ital fashion.
 - 3 My dad's South Afric , and South Afric is my favourite football team.
 - 4 I want to go to Turk . I love Turk food!
 - 5 I'm Yoshi and I'm Jap .
 I'm from Osaka in the south of Jap .
 - 6 Are you from Germ ?
 I want to practise my
 Germ .

___/12

/0

GRAMMAR Plural nouns; a/an, the

3 Complete the message with a, an, the, – or the plural of the noun in brackets ().

My name's Va	asily and I liv	/e in 🤻	
(1)	city in Ru	ssia 🍧	
called Gatchi		ne	\
of Russia's fa	mous (2)		(city),
but it's (3)	in	teresting	place.
I love technol			<u> </u>
computers. (5	5)	scienc	e
teachers at n	ny school ar	e great ai	nd I learn
a lot in their (6)	(class	s). I love
(7)	internet t	oo. I've g	ot
(8)	website v	vith lots o	of my

(video) on it.

___/18

This/that, these/those

4 Complete the description with this, that, these and those.

Yourthings

'Hi everyone! (1)	is
my room. All my favourite th	ings
are in here. (2) a	re
my favourite jeans. I love the	m!
(3)phone isn't v	ery
new, but I still use it.	
(4)sunglasses a	re
from my local market. They'r	е
really cool.	

(5) 's my games console. And you see (6) football? It's got Neymar's signature on it. ©'

	/12

Your score: ___ /50

SKILLS CHECK

(9)

///	Yes, I	can.	No problem!
/ //	Voc I	can	Rut I nood a

\	Yes,	I can.	But I	need a	bit of	help
	Vac	Lcan	Rut I	need a	lot of	heln

I can read an article from a book.
I can listen to a description of where things are from.
I can be a good classmate.
I can describe things.
I can write a description of a thing.