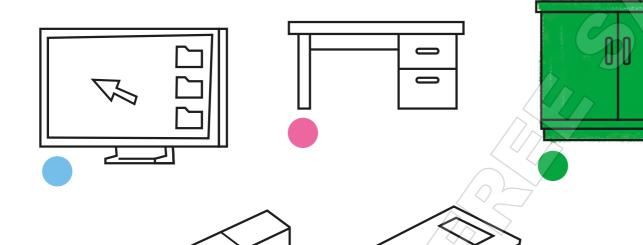
# Happy classrooms

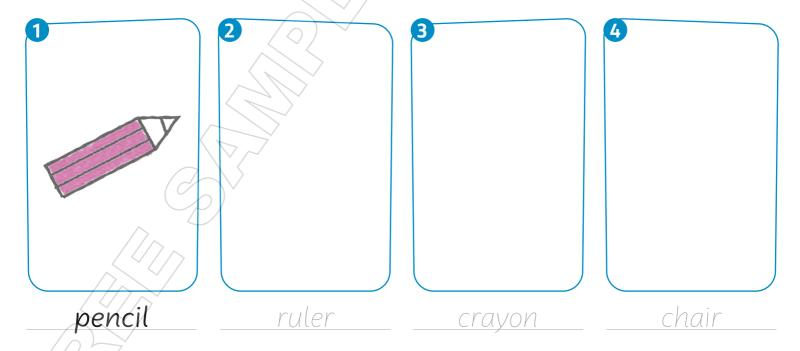
Lesson 1 Vocabulary 1



Cupboard





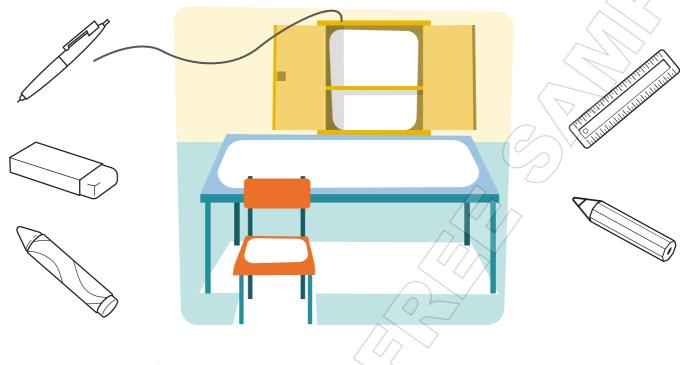








(2.2) Exampractice Listen and draw lines.



## 2 Look and trace.



1 Where's the pink <u>Crayon</u>?

It's on the book.



2 Where's the <u>rubber</u>?

It's in the <u>cupboard</u>.




**3** Where's the pencil ?

It's under <u>Benny</u>.





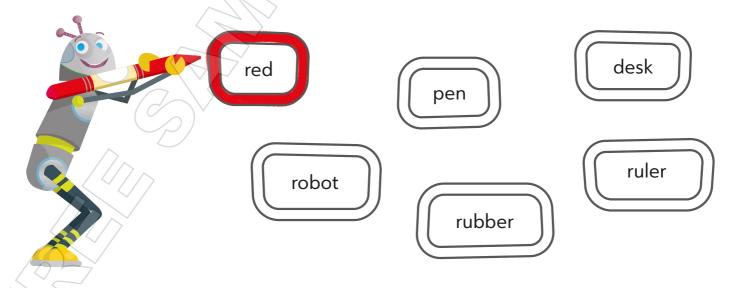
 $^{23}$  Trace the letter r. Listen and say.



2 (24) Listen and circle the letter r. Listen again and say the chant.



**3** Colour the words with r.







# After you read

1 Think about the story. Circle the two pictures from the story.










2 Draw a pencil. Say.



The pencil is on the chair.





## Lesson 5 Vocabulary & Grammar 2

# Listen and number.







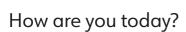








### 2 Trace and colour.



**1** Are you



happy





2 Are you







**3** Are you



angry ?





4 Are you



sad ?










#### After you read

1 Think about the interview on Pupil's Book page 28 again. Colour the faces.



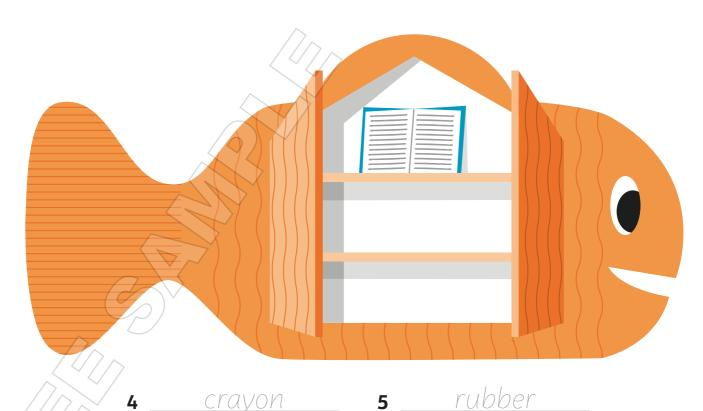


2 🐼 Trace what is in the cupboard. Draw, 🐧

book

2 pencil

**3** ruler



I can answer questions about an interview and notice details in a picture





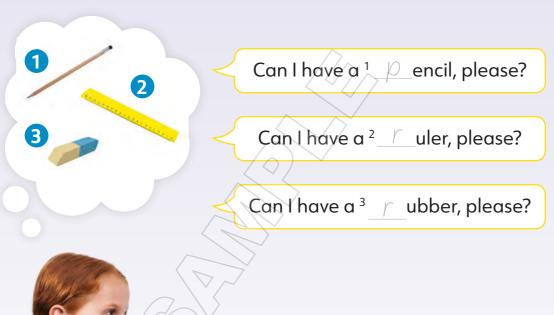


# Real-world communication

1 (24) Listen and circle the objects you hear.



2 Look and trace the first letter.









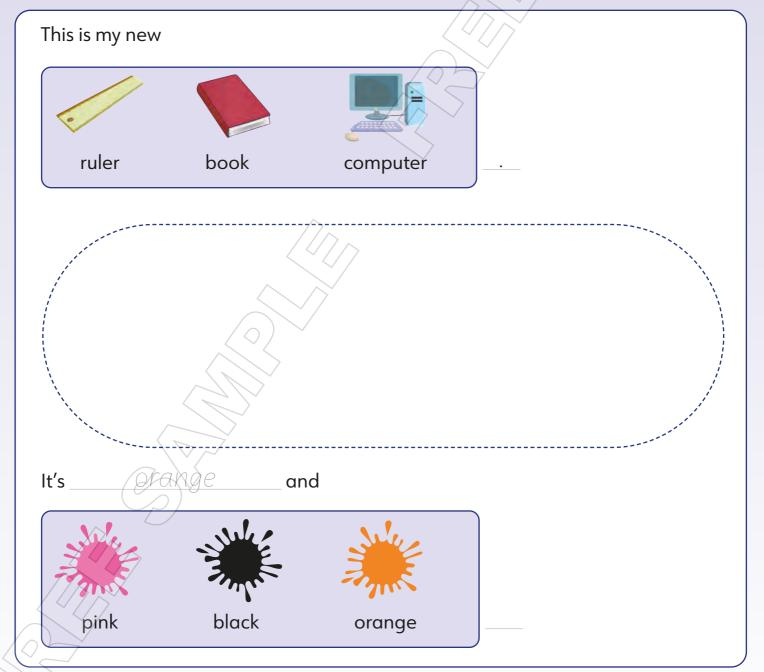


## 1 Circle the full stops in red.

This is my new pencilo It's on my chair. It's yellow and black.



## 2 Trace, choose and circle. Add the full stop. Then draw.



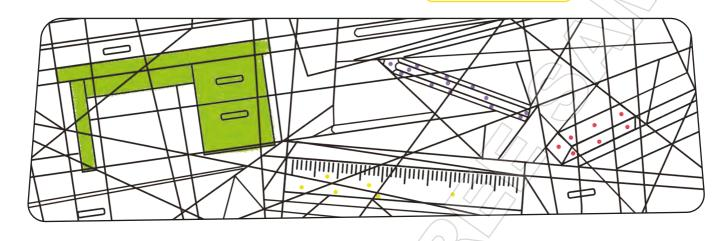




# Review

1 Colour by dots. Point and say.

It's a desk.



2 Look and trace.





- 1 Where's the crayon? It's on the pencil
- 2 Where's the book? It's in the <u>Computer</u>.
- **3** Where's the computer? It's on the \_\_\_\_\_desk\_
- **4** Where's the \_\_\_\_\_\_? It's under the desk.

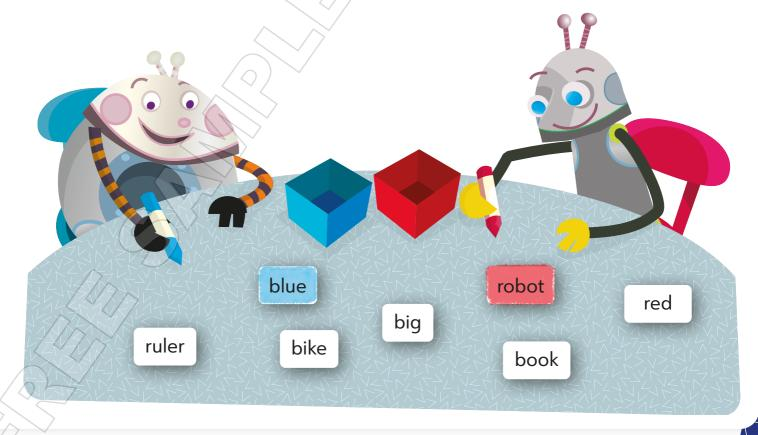




How do you say I'm sleepy in your language? How is it different?



4 Colour the words with r red and the words with b blue.



#### What can I do next?

I can ...

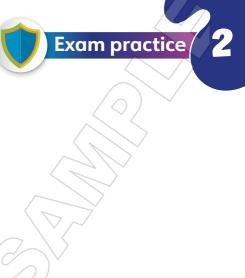
watch the story video again.

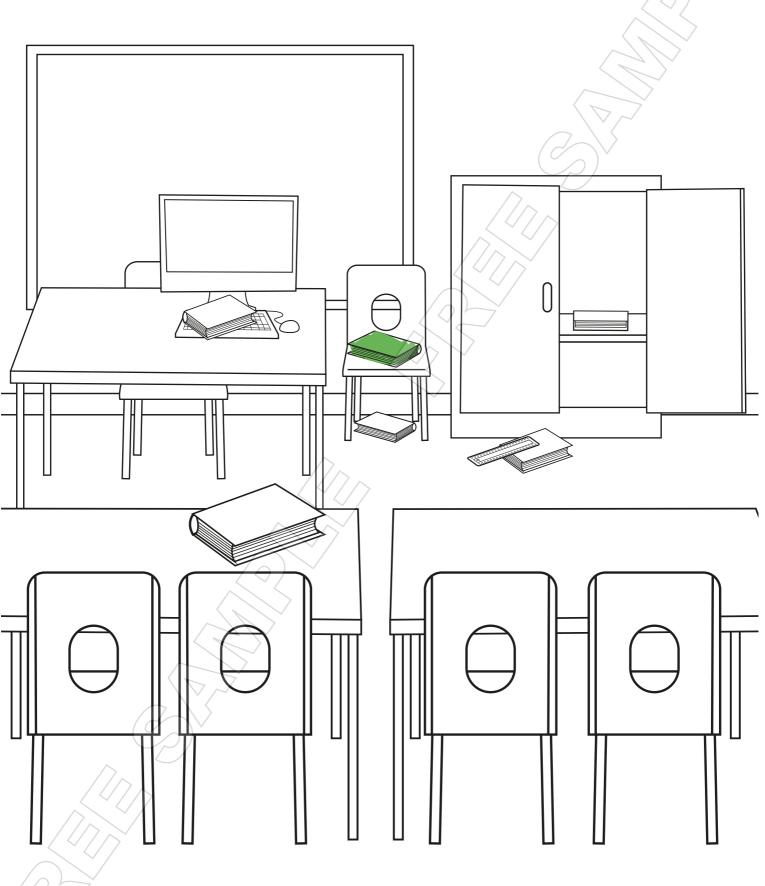
ask my family how they feel.

play 'Guess how your friend feels' with a friend.

play the digital games.

Go to the map on pp.4–5 of your Pupil's Book. Stick your Unit 2 pass.





1 (28) Listen and colour. There is one example.