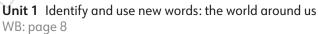
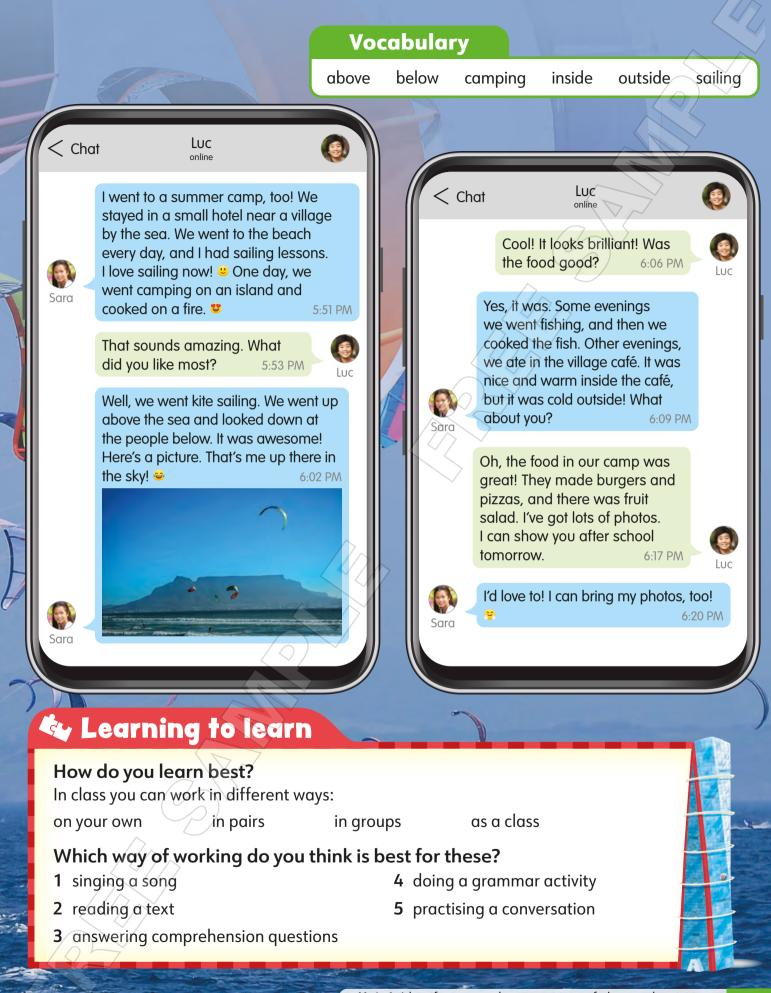
Holiday news







Lesson 2 Reading 1 Look at the phones. Circle the correct answers. **1** The people writing are ... **a** father and daughter. **b** brother and sister.~ c cousins. **2** They are writing ... **a** text messages. **b** emails c letters. 2 Scan the text. Underline the new words from Lesson 1. 3 🚺 1.4 Read the text. Do you prefer Sara's or Luc's holiday? Why? < Chat Luc online Hi Sara! How's my favourite cousin? I got back from summer camp last niaht. It was fantastic! 🐸 5:03 PM Luc Hi Luc! Great to hear from you! I'm back, too! • Where did you go? 5:06 PM Sara I went to an adventure camp next to a river. We were outside all day! We went mountain biking up and down hills and in forests. One day, we even went to see a volcano! Sometimes, it was difficult, but it was always fun! The activity I liked best was zip-lining! Here's a photo of me zip-lining past a waterfall! 5:10 PM Luc WOW! That looks like lots of fun! Who did you go with? 5:20 PM Sara I went with two friends from school, but I made some new friends, too. At night we sat around a fire, listened to music and laughed a lot. 😂 What about you? Where did you go? 5:30 PM Luc



Unit 1 Identify new words: prepositions of place and activities WB: page 9

Lesson 3 Reading comprehension

1 Write L (Luc) or S (Sara).

- 1 Who made new friends?
- 2 Who had sailing lessons?
- **3** Who went fishing and cooked the fish?
- **4** Who went mountain biking a lot?

2 Answer the questions with full sentences.

- 1 Where was Sara's summer camp?
- 2 What activities did Luc do?
- **3** What activities did Sara do?

- **5** Who had burgers?
- 6 Who went to a camp next to a river?
- 7 Who went to an island?
- 8 Who wrote the first message?

3 🚺 😨 Discuss in pairs. Why did Luc and Sara like their holidays? 🛛 Be a sta

Luc liked his holiday because he did a lot of activities.

Sara liked her holiday because she had sailing lessons.

Sounds and spelling

4 🚺 1.5 Listen and say the chant. Look at the spelling.

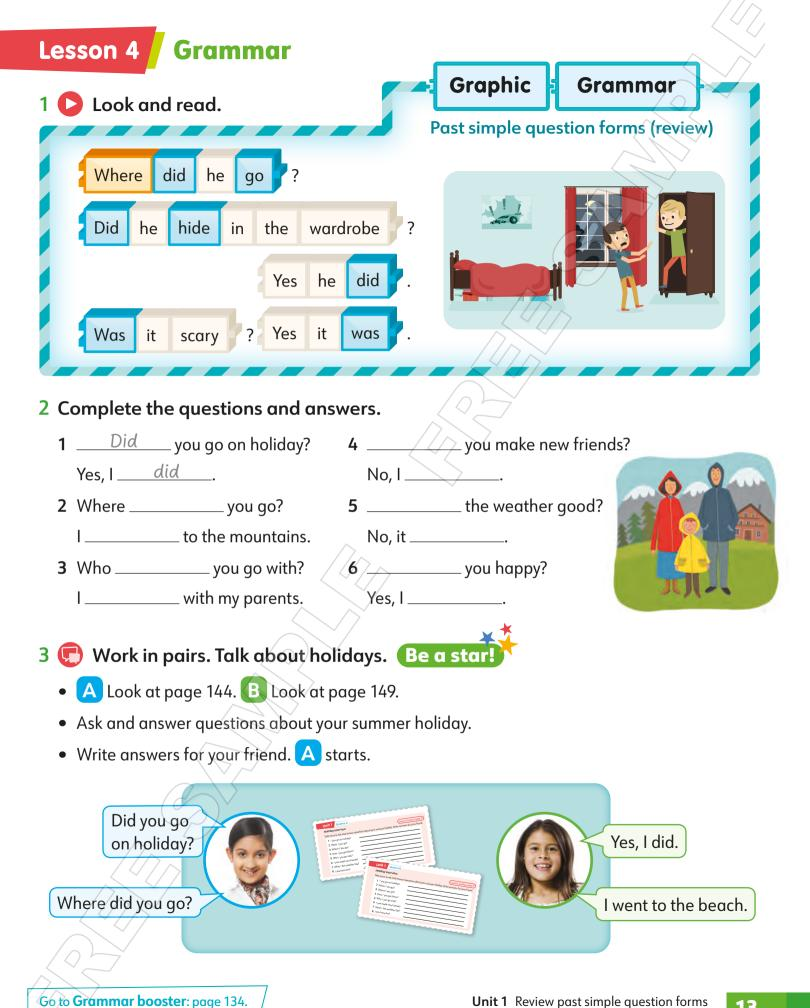
A school choir sings a chorus about a duck and a chicken.



5 🚺 1.6 Write the missing letters. Listen and check.

1 clo_ck/2 stoma _____ 3 ne _____ 4 ____ oir 5 bla _____ 6 s ____ ool





Lesson 5 Language in use

1 🚺 1.7 🜔 Listen and say.



Vocabulary

horse-riding mountain biking skateboarding surfing

- Can I ask you what you think about some holiday activities?
- Yes, of course.
- What do you think about mountain biking?
- Mountain biking? I **enjoy** it.
- Me too! And skateboarding?
- I love skateboarding.
- So do I! Do you like horse-riding?
- l don't like it.
- Neither do I! OK, one more question. What about surfing?
- Let me think ... I **don't mind** surfing.
- Me neither! Thanks for your answers.

2 Read the opinions about holiday activities. Do you agree? Circle your answers.

- 1 I love playing football. I don't. / Me too!
- **2** I don't mind boating.
- **3** I like running.
- 4 I don't like sailing.
- **5** I enjoy swimming.

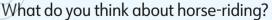
So do I. / I hate running.

- I do. / Neither do I.
- Me too! / I don't like swimming.

Me neither. / I don't like it.

3 😨 Work in pairs. Make a new dialogue. 🛛 Be a star





Me too! And do you like surfing?



No, I don't like surfing.

Lesson 6 Listening and speaking

1 🕞 Work in pairs. Play a memory game. Look at the holiday photos. Then close your books and ask and answer.

What was Freddy doing at the beach?



Unit 1 Listening: listen for specific information Speaking: ask questions about a holiday photo WB: page 13

Lesson 7 Writing

1 Look at the text messages on pages 10–11 and answer.

- 1 Count the exclamation marks in the text messages.
- 2 Write two of the sentences that end with an exclamation mark.

3 Read the sentences aloud. Try to sound excited!

2 Complete the text messages with full stops and exclamation marks.



We use **exclamation** marks (!) in informal

and enthusiasm.

writing to show excitement

2:12 PM

Υου

Hi! I went to ...

 Friend
 The food was great! We ate food from many different countries. What was your food like? 2:43 PM

 2:58 PM
 2:58 PM

 Image: The best day was the science museum. It was really cool! What was your best day?
 3:06 PM

 3:19 PM
 3:19 PM

 Image: a new friend. His name's Juan and he's very funny! Did you make any new friends?
 3:40 PM

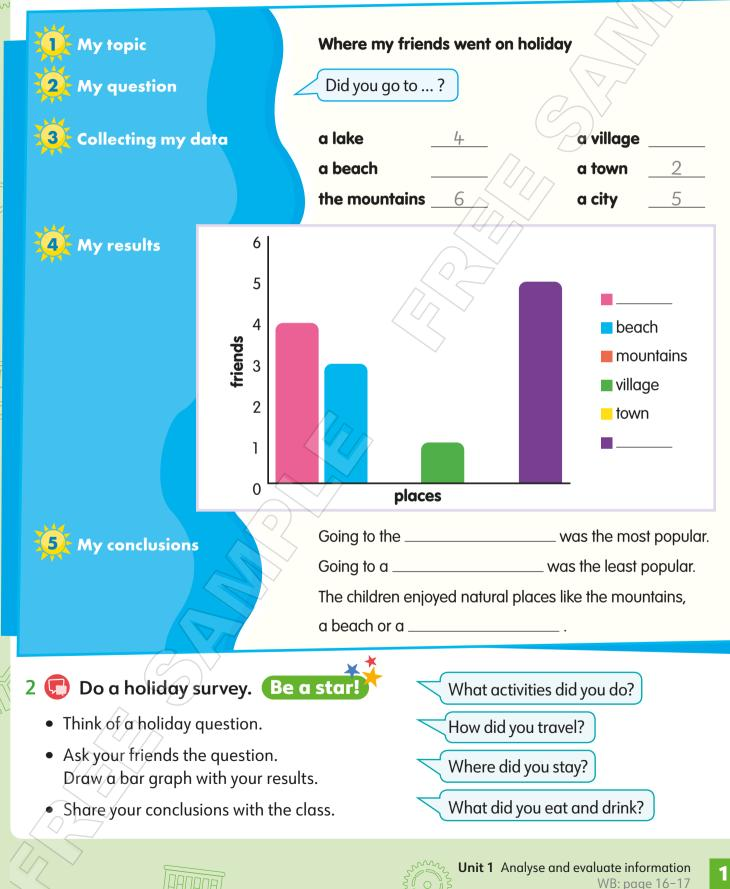
 4:17 PM
 You

Unit 1 Write text messages WB: page 14-15

Lesson 8 Think about it!



LET'S DO A SURVE



Reading time 1

1 🚺 1.10 Read the blog posts. Who helps the people in each story?

True travellers' tales of kindness

Lots of travellers have got stories about meeting kind people. Have you got a story? Write and tell us about it.

Blog posts

www.l

Tuesday 6th March

I was on holiday in Spain with my wife. One day, we came to a village by a lake. There was a beautiful island in the lake, but we had to wait for the next boat! We were tired, hot and hungry. Suddenly, a man with a goat walked past. He looked at us and stopped. We didn't speak Spanish so we just smiled at him. He smiled back and pointed to some plastic cups on our backpacks. He wanted our cups! We were surprised, but we gave them to the man. He sat down and started to milk the goat. Then he gave us two cups full of milk. He smiled at us again and walked off down the road with his goat.

Wolfgang, Berlin

6 comments





Blog posts

www.]

Wednesday 14th June

I was on a snowboarding holiday and it was great fun, but it was very cold. I was at the top of the mountain and my mum and dad were in the restaurant below. So I came down the mountain on my snowboard and I ran into the restaurant. I cried, 'My hands are so cold I can't feel them!' Then a young woman came to our table. She gave me some hand warmers and said, 'Hold these and think of the sunshine!' She was so kind!



Felipe, nine years old, Mexico City 🛛 💭 14 comments

Friday 27th August

My husband and I were in Jordan on holiday. We often travelled on buses there. But it isn't easy for tourists because there aren't any bus stops in the countryside. You just put out your hand to stop the bus. However, people were really helpful. On our first day in Jordan, we wanted to take a bus to the town of Fuheis. There was an old woman next to us on the road. I said, 'Does the bus to Fuheis stop here?' 'Yes,' she said and she waited with us for our bus. It started raining and it got dark, and the woman's bus came and went, but she waited with us until our bus came. I didn't even know her name, but I was so happy that she helped us. I will always remember her!



Matilda, Chicago

Reading time 1 Activities

2 Cross out the extra letters to find the words. Write the words in the correct categories in your notebook.

villl⁄age <i>∉</i> mouuntaine	buss e yoounge	øold <i>e</i> islanden	booate toowne	haappy esnowb	5	lakeet keinds heelpfuul
The world around us		Describ	Describing people		Moving around	
village		old			bus 🧷	2

3 Match the sentence halves. Then number the sentences in order.



4 🚺 Read the beginning of this story. What do you think happens? Be a sta



I work at the airport. One day a man arrived late. He didn't have a seat on the plane. He said, 'I've got an important meeting in New York! I have to get on the plane!' I said, 'I'm very sorry, but another person has your seat because you're late.' The man was very angry!

5 🕞 🕞 Work in pairs. Watch the story. Then discuss the four stories. Which is your favourite story? Why?

Play 1

- 1 😨 Work in groups. Talk about the pictures. What are they doing?
- 2 🚺 1.11 Listen and read. What is Jane doing?
- 3 😎 Act out the play.

Jane and the special butterfly

- Vicky, let's look at your photos of our holiday!
- **1**
 - That's a great idea!
 - Did you take photos of us horse-riding? I loved that!



S

- Where am I?
- There you are. You're looking for that butterfly!





- Look at the waterfall in this photo! Where am I? You're **still** looking for that butterfly!
- In this photo, we're camping in the forest!
- Where am I?
- There you are. You're looking for that butterfly again!
- Yes! I looked and looked, but I didn't find it!
- Oh, yes you did! Look it was on your back!
- Oh! I didn't see it!
- I'm going to print the photo and then you can take a look at it all you want!

