Global 1 Readings A Primary Literacy Anthology

with Digital Student's Book



Lucy Crichton • Paul Mason • Kaj Schwermer




UNIT

STREET, STREET



D Think and discuss. Where do you want to explore?

E Look at this picture from the reading. What do you think is inside? Discuss.



Now read What's Inside?

Nonfiction

What's Inside?

A riddle is a word puzzle. Can you guess the answers?

> They're all over town. They open and close. They're big and small, short and tall.

they?

I'm dark inside, but don't sleep! I have a lot of seats. And there's popcorn for you to eat.

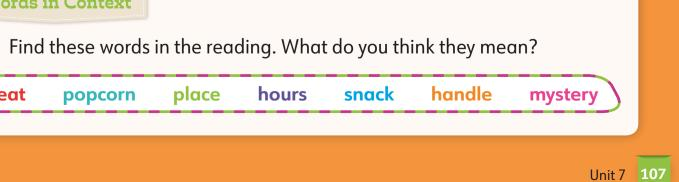
Words in Context

popcorn

place

seat





I'm a quiet place.
Pick something from my bookcase.
You can learn how to make rice or all about flowers.
It's OK to sit here for hours.





I'm a beautiful place. I have old things inside. Walk around and you can see a lot of art and history.

> what am |?



I'm a special tree. Who put a door handle on me? Does someone live inside?

lt's a mystery!

> Which door do you want to open?

I'm open all day. I have yummy food. Come in for a snack. Bring your friend, too.

> What am I?

Explore the Reading

A Read and match.










B Read and answer. Where is it?

- At the movie theater. 1 Where is it dark inside?
- 2 Where can you learn how to make rice?
- **3** Where can you find old things?
- **4** Where can you find snacks?
- **C** Draw and share. Think about where you live. What interesting doors are there?













a. library

b. café

c. movie theater

d. museum



A Look at the pictures. What happens next? Think and check (\checkmark) .








Predicting helps us read. We use what we know about the beginning of the story to guess the **ending**.





C Think and discuss. What's your ending?


Get Ready to Read



B Look at these pictures from the reading and draw. What happens next?

X





In my ending, they go swimming.





Butterfly Forest

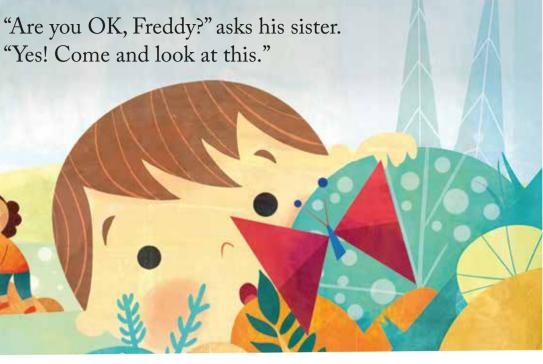
-

What do the children do together?

> Flora, Freddy, and Preeti are playing in the forest. Freddy throws the Frisbee into the trees. "Oops!" "Can you get the Frisbee, please?" asks Preeti.

"Yes! Come and look at this."





"We're coming!" the girls shout. They run over. Find these words in the reading. What do you think they mean?

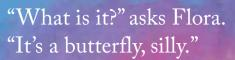
follow

hold

key

Unit 7 113

beautiful

















"This is cool," says Flora. "It's so beautiful." "Can we play Frisbee here?" "*Freddy!*"

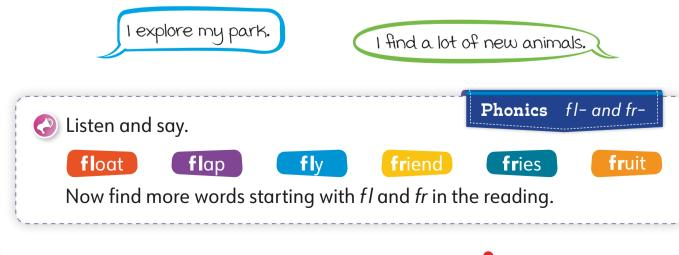
> What do you like in the butterfly garden?

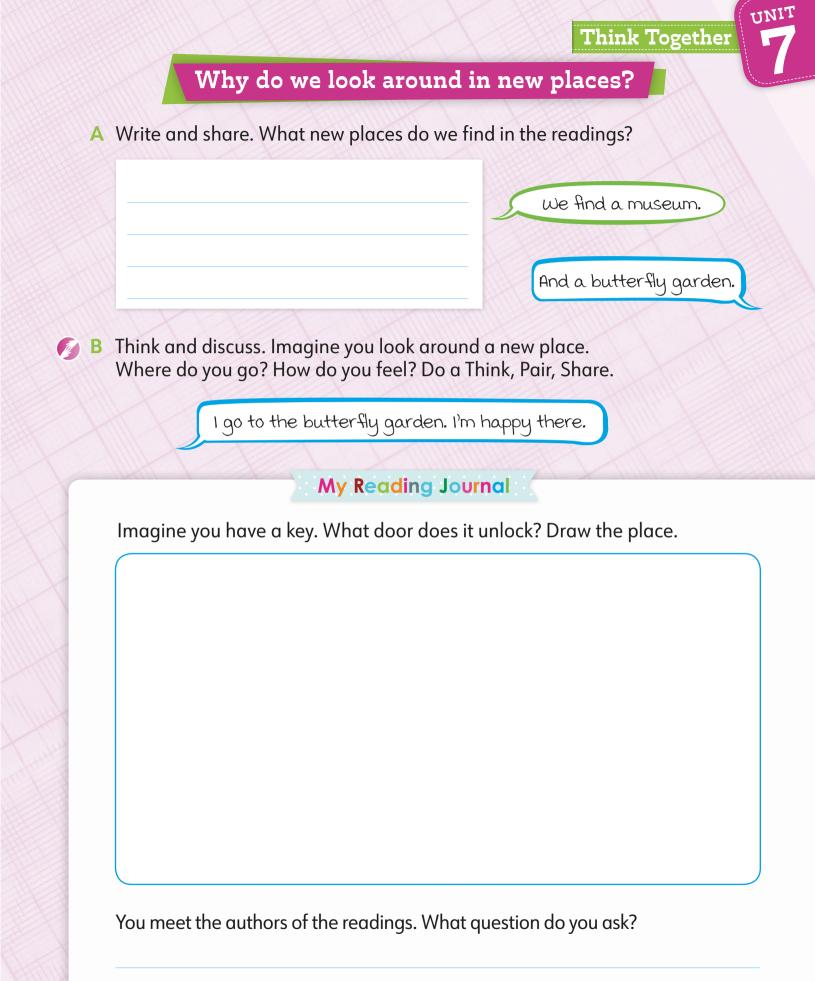
Explore the Reading


- A Read and choose the answer.
 - 1 What are the children doing in the forest?
 - **a.** playing table tennis **b.** climbing trees
 - 2 What is the butterfly sitting on?
 - **a.** Freddy's foot **b**. Freddy's head
 - 3 What do they find in the water?
 - **a.** a fish
 - 4 How do they open the door?
 - **a.** They use the key. **b.** They push the buttons. **c.** They don't open it.

b. a key

- 5 What is behind the door?
 - **b.** butterflies **a**. Frisbees
- **B** Read and write the name. Who says it?
 - 1 "Can you get the Frisbee, please?" Preeti
 - 2 "Come and look at this."
 - **3** "Where are the butterflies going?"
 - 4 "This is cool."
 - 5 "Can we play Frisbee here?"
 - 6 "Where are we?"
- **C** Think and discuss. You explore a new place. Where do you go? What do you find?







C, playing Frisbee

c. Freddy's nose

c. a lock

c. food