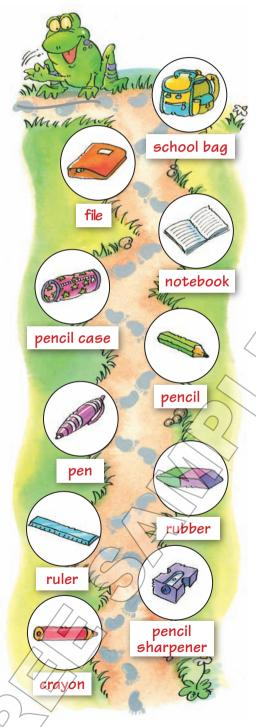
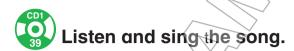
My classroom

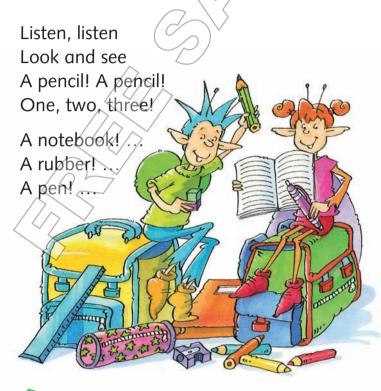
Lesson 1


















Pencil, rubber, pencil, ...





Listen and act out the story.





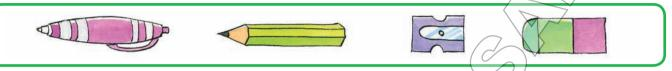





















Make and play with the picture cards. (Activity Book page 81)





Listen and sing the song.


Can I have the rubber, please? Can I have the rubber, please? Can I have the rubber, please? Here you are.

Thank you!

Can I have the pencil, please? ...

Can I have the ruler, please? ...

Can I have the pencil sharpener, please? ...



Play a game.



Listen and say,



What's the difference between wood and plastic?



Learn about


Lesson 5



the first the sale of the first term of the sale of th

the world around you!







Sørry I'm late!



Listen and act out the rhyme.

One, two, three, four Please come in and close the door Five, six, seven, eight Hurry now. You're very late!

Remember!

Say 'Sorry' if you're late!








Listen and put on the stickers. Write the words.

pen pencil rubber ruler crayon notebook pencil case school bag file pencil sharpener





Listen, read and match.



Can I have the rubber, please?

It's a ruler. It's plastic.



2 What's this?

Yes! Here you are.



3 What's this?

Yes! Here you are.



4 What's this?

It's a chair. It's wood.



5 Can I have the pencil case, please?

It's a school bag.