
Read, look and circle *yes* or *no*.



The children are in the classroom. yes / no

- 1 The teacher is happy. yes / no 📀
- 2 There is paint on the floor. yes / no
- 3 The children are writing. yes / no
- 4 The window is closed. yes / no
- 5 There are seven pupils. yes / no
- 6 A mouse is sitting on the teacher's chair. yes / no

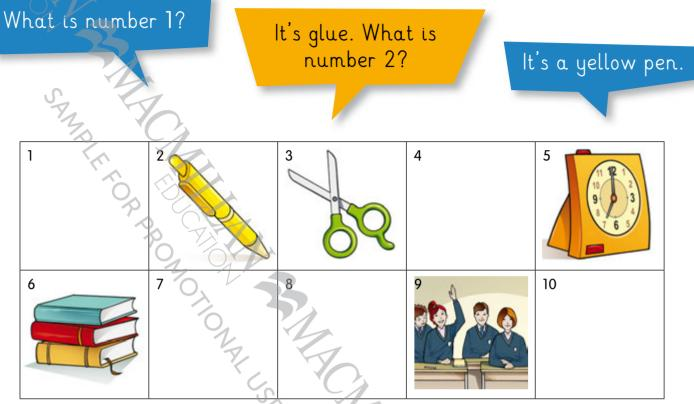
#### 2 Read and write one word.

What is the boy painting? A ..... house ......

- 1 Where is the teacher? Next to the .....
- 2 What is the boy under the window looking at? A picture of a ......
- 3 What is the girl drawing on the blackboard? Water and .....
- 4 What colour is the paint? .....
- 5 How many boys are there? .....



## Ask and answer. Pupil A, look at the box here. Pupil B, look at the box on page 70.



4 Pupil A, work with Pupil B. Look at Exercise 3 and circle. Then write the correct number.

. . . . . . . . . .

. . **. . . . . . . .** 

. . . . . . . . . .

- 1 It's glue. yes/ no
- 2 It's a board. yes / no
- 3 It's a schoolbag. **yes / no**
- 4 They're scissors. yes / no
- 5 It's a clock. **yes / no**
- 6 They're books. yes / no
- 7 They're dice. yes / no
- 8 It's a purple pencil. **yes / no** .....
- 9 It's a yellow pen. **yes / no**
- 10 They're pupils. yes / no





#### 4 Look at the pictures of balls that your teacher gives you. Which sports are they for?

#### Stand, walk, ask and answer.



What is your hobby? What sport do you do? Do you play football? Can you ride a horse? Do you walk to school? Do you like fishing? Do you like table tennis? Can you play the piano? Can you play the guitar? Do you play badminton?




#### 6 Look, read and write.

games bath <del>book</del> photos TV



### 2 Listen, point and answer.



2 Look at the picture in Exercise 1. Read and write *yes* or *no*. Look at the examples.

The children are writing. ...<u>no</u>....

- 1 Three planes are flying. .....
- 2 One of the boys has got a lot of leaves on his legs.
- 3 There isn't a teacher in the playground. .....
- 4 Some spiders are climbing the wall. .....
- 5 The boys are happy. .....




# 3 Look at the picture in Exercise 1. Read and write. Look at the examples.

Where are the children? In the <u>playground</u>...

What are the birds doing? ......flying.....

- 1 How many trees are there? .....
- 2 What is the girl looking at? A red ......
- 3 What colour pencil is the blond boy holding? .....
- 4 How many children are making pictures? .....
- 5 Who is throwing leaves? The boy with the brown .......
- 4 Read and write one word. Look at the example.



A tree

You can find me in parks or in the <u>garden</u>... I can be small or very big and beautiful. I can be really (1) ...... and live a lot of years. I have lots of (2) ..... and they are green, red, yellow, orange or brown. You can walk on these and kick them. Some leaves are (3) ......, some are thin and some are big. When the (4) ..... is hot you can sit under me. (5) ...... live in me and have their eggs here.

What am I? I am a tree.

