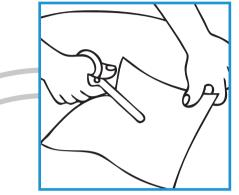

## Unit 1

# School Is Gool

### Lesson 1










Key Language Review: glue stick, paintbrush, scissors, cutting, painting, pasting



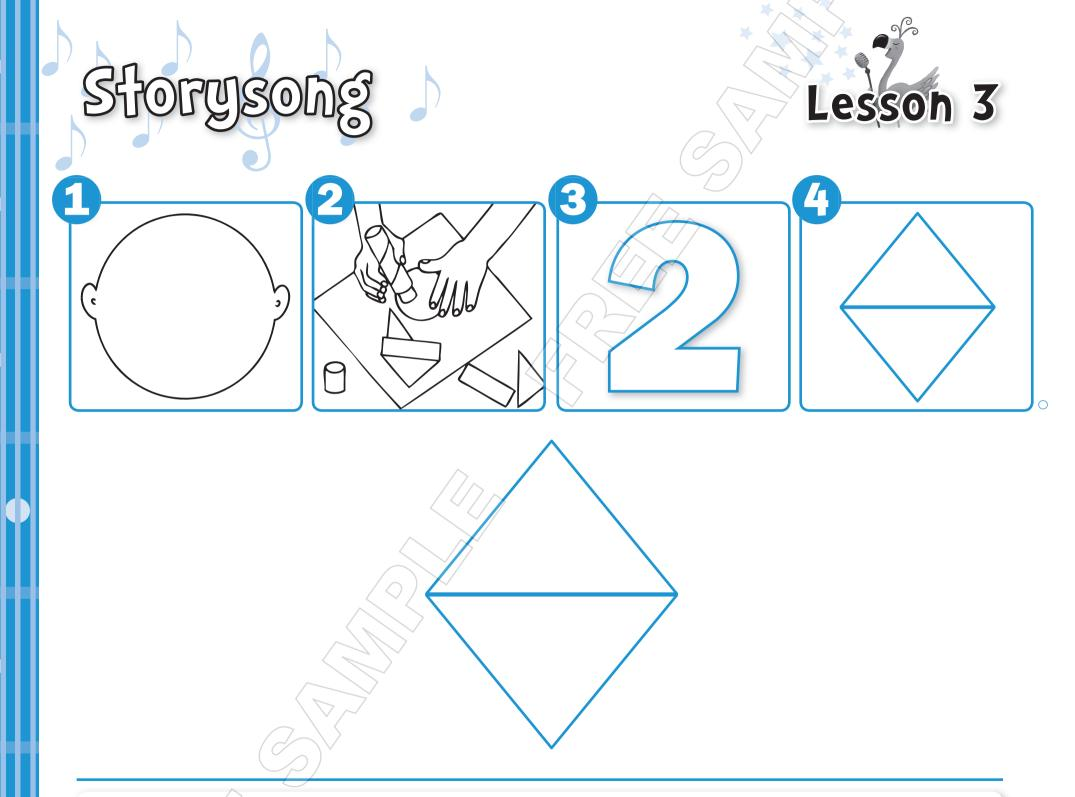








Point and say the actions. Paste a picture in column 1. Paint a picture in column 2. Say: I have a (glue stick). I'm (pasting). Key Language Review: glue stick, paintbrush, painting, pasting, I have a (glue stick). I'm (pasting).



Draw your face and hair. Follow the pictures and say: *I'm pasting two triangles*. Do the action to make the sentence true. Point and say the shape.

Key Language Review: pasting, diamond, triangle, 2, I'm pasting two triangles.











Draw a yellow square around 10 paintbrushes, a blue square around 10 paintbrushes, and a green square around 10 paintbrushes. Color the correct number.





Complete the backpack. Say: I'm (drawing) with my (pencil), as you do each action. Fingerpaint the backpack. Color the picture. Key Language Review: backpack, crayon, fingers, pencil, coloring, drawing, fingerpainting, I'm (drawing) with my (pencil).




Point and say the number. Count the crayons. Draw the correct number of crayons to make the number. Key Language Review: crayon, 1–7

# Action Song

















Point and say the actions. Connect the pictures that go together. Key Language Review: counting, painting, singing



Make a picture of your school. Say: I'm (coloring) with my (crayon). (p68) Complete the Unit 1 Family Time Activities with your




Key Language Review: crayon, glue stick, paintbrush, pencil, school, scissors, coloring, cutting, drawing, painting, pasting, I'm (coloring) with my (crayon).

Lef's Play Lesson 1 10 10 6 4 2 3

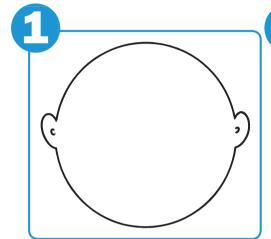
Point and say the games. Draw yourself playing one of the games.

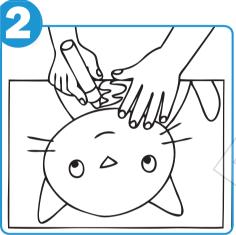
Key Language Review: basketball, hopscotch, jump rope, soccer





# Storysong

### Lesson 3
















Draw your face and hair. Follow the pictures and say: *I'm coloring one ball*. Do the action to make the sentence true. Key Language Review: ball, coloring, 1, I'm coloring one ball.















Draw pink rectangles ground soccer. Draw purple rectangles around basketball. Count all the people playing soccer and basketball. Color the correct number.





Point and say. Check ( ) the activities your teacher can do. Check ( ) the activities you can do. Say: What can you do? I can (climb). Key Language Review: climb, hop, ride, skate, What can you do? I can (climb).



Point and say the activities. Paste pictures of active games.

Key Language Review: basketball, hopscotch, jump rope, skating, soccer, active

# Action Song

#### Lesson 7










Point and say the actions. Follow your teacher's instructions to connect the actions to the directions. Do the actions. Key Language Review: arms, climb, hop, skate, wiggle, down, left, right, up



Point and say the games. Paste orange paper on the ball. Paste yarn on the jump rope. Activities with your parents.

Key Language Review: basketball, jump rope, orange

