lesson 1 Jobs for everyone

Lesson objective: Vocabulary: jobs and job activities



THE JOBS GAME





Hi everyone! Play my new game to learn some common job names quickly! Enjoy it!



Q























This person is a woman. She isn't a sports centre manager, a nurse or a scientist. What's her job?









Vocabulary presentation 1

Listen and repeat. Work in pairs. In turns, point at the jobs on the BrainyPost and name them. What's the answer to the game question?

plumber - cashier - lawyer - sports centre manager - farmer - engineer - scientist - nurse

Phonics twister

Listen and repeat.

Listen to the difference: th and th.

This lawyer, that lawyer,

these lawyers, those lawyers.

Three lawyers, thirty lawyers,

a thousand lawyers!

Now twist your tongue with farmer!

Life skills: Different opinions

How can you disagree in a friendly way?

Say your own opinions clearly. Listen to other people's opinions. Be polite. • Raise your voice. Use some humour.

Be rude. ■ Don't be angry. You must agree with others.

Vocabulary practice

- 2 Read the sentences and write the names of the jobs in your notebook.
 - 1 She's between the cashier and the sports centre manager.
 - 2 He's between the farmer and the scientist.
 - 3 She's between the nurse and the engineer.
 - 4 She's next to the sports centre manager and the scientist. She isn't a lawyer.
 - 5 He's next to the cashier and the farmer. He isn't an engineer.
- 3 (1.03) Listen and play *The Jobs Game*.

She is a/an ...

He is a/an ...

Vocabulary presentation 2

- 4 1.04 Listen and repeat. Guess what the green parts mean. Write the answers in your notebook.
 - 1 Scientists do experiments.
 - 2 Plumbers **fix leaks**.
 - 3 Cashiers give change to customers
 - 4 Nurses look after patients.
 - 5 Farmers **grow crops and milk cows**.
 - 6 Engineers **build bridges**.
 - 7 Sports centre managers **give instructions** to the other workers.
 - 8 Lawyers help people with the law.

Q Look

We can add manager and worker to names of places.

She's a **sports centre manager**. He's a **supermarket worker**.

Listening

5 Listen to five people talking about their jobs. In your notebook, write the names of the jobs.







4 🖾

5 🖾

Reading

Przeczytaj tekst, z którego usunięto cztery zdania. Dopasuj do każdej luki (1–4) literę, którą oznaczono brakujące zdanie (A–E). Zapisz odpowiedzi w zeszycie. <u>Uwaga!</u> Jedno zdanie zostało podane dodatkowo i nie pasuje do żadnej luki.

At home and at work with Jonty Jones

Х

My family all disagree!

My mum's a recycling centre manager. She doesn't like plastic. My dad's a plumber \(^1\varnothing\)
He thinks that plastic



pipes are the best. My brother's a farmer and he grows crops on an eco-farm. He hates chemicals. My sister's a scientist. 26 My grandmother's a supermarket cashier, and she doesn't like my job. I'm an engineer. 36 We all disagree, but we're a family. 46

- **A.** I make robot cashiers for supermarkets.
- B. He uses plastic a lot in his work.
- C. We've all got different jobs.
- D. That's the most important thing.
- E. She makes chemicals for farms.

Game

- Work in groups of three or four. Play What's my job?
 - Każdy uczeń kolejno wybiera dowolny zawód i mówi, na czym polega praca wykonywana w tym zawodzie.
 - 2) Pozostali gracze odgadują ten zawód.
 - 3) Gracz, który odgadnie jako pierwszy, otrzymuje 1 punkt. Zwycięża gracz, który zdobędzie najwięcej punktów.

I grow crops.

You're a farmer!

I don't have to work!

Lesson objective: **Grammar:** have to: affirmative and negative



Listen and say *True* or *False*.

Grammar presentation

1 Listen and read the email. Does have to mean obligation (nakaz) or possibility (możliwość)?

Hil

A bit of good news

– my sister Mia's
got a new job. She's
a cashier. She **has to**



give change to customers but she **doesn't have** to do any maths. She **has to** be polite
to customers and she **has to** wear a uniform
too. I'm happy I **don't have** to work but
I **have to** go to school!

Next time you're in the supermarket say hello to Mia!

Will



2 In your notebook, prepare a *Grammar app* for you and she.

Grammar practice

- In your notebook, complete the sentences, using the verbs in brackets and the correct form of have to. Then say the names of the jobs.
 - 1 My mother (not give) change to customers. She (do) experiments.
 - 2 My two sisters _____ (not help) people with the law. They ____ (look after) patients.
 - My father (not fix) leaks. He (give) instructions to other workers.

Listening

- 4 Usłyszysz dwukrotnie wypowiedź ucznia. W zadaniach 1–3, na podstawie informacji zawartych w nagraniu, z podanych odpowiedzi wybierz właściwą (A, B albo C). Zapisz odpowiedzi w zeszycie.
 - 1 Tom's father has to
 - A. get a bus every day.
 - B. get up early.
 - C. leave the hotel early.
 - 2 Tom's father likes.
 - A. the hotel kitchen.
 - B. the people in the hotel kitchen.
 - C. the guests at the hotel.
 - 3 Tom wants to
 - A. help his classmates become famous cooks.
 - B. explain that a cook's job is difficult.
 - C. talk about some famous chefs.

Writing

5 Choose a new job for somebody in your family. In your notebook, write an email to your friend in England about it.

place	 London Fashion shop, shopping centre 	 New London hospital, Trafalgar Square
has to	put clothes in the shop windowhelp customerswear a name badge	look after patientsgive medicineto patientswear a uniform
doesn't have to	clean the shopwear a uniform	make the bedswash the windows



W e-mailu napisz:

- kto ma nową pracę i gdzie pracuje,
- jakie ma obowiązki,
- czego nie musi robić.

Speaking

6 in pairs, ask and answer questions with Who ... about jobs.

Who has to fix leaks?

Plumbers have to fix leaks.

Where do you work?

Lesson objective: Vocabulary: workplaces

Vocabulary presentation

Listen, look at the map and repeat the words. Work in pairs. In turns, describe the locations and guess the places.



It's on Idea Avenue. It's next to the warehouse.

It's the factoru.

Vocabulary practice

What are their jobs? Where do they work? Write the answers in your notebook.



1 I have to take hundreds of things down from the shelves.



2 I have to make sure the rubbish goes in the correct places.



3 I have to sit at a desk all day.



4 I have to put the wheels on hundreds of toy cars every day.



5 I have to sell stamps for letters.

6 I work for the city



Look

We use in with most workplaces: in a post office, in a factory etc. But: at an airport, at the police station, at the fire station, on a farm.

1 He's a warehouse worker. He works in a warehouse.

Speaking

3 in pairs, take turns to choose a job. Say what you have to do. Your partner guesses the job and the workplace.

> count money • look after animals check tickets • look for criminals put out fires • look after patients

airport worker • farmer bank worker • nurse • police officer firefighter

I have to check tickets.

You're a/an ... You work in/at/on ...

Listening

4 (1) 1.10 Usłyszysz dwukrotnie cztery wypowiedzi osób mówiących o swojej pracy. Na podstawie informacji zawartych w nagraniu dopasuj do każdej wypowiedzi (1–4) odpowiadające jej zdanie (A–E). Zapisz odpowiedzi w zeszycie. <u>Uwaga!</u> Jedno zdanie zostało podane dodatkowo i nie pasuje do żadnej wypowiedzi.

This speaker

- A. doesn't like the job when the weather is bad.
- B. has some sad days at work.
- C. has a lot of fun at work.
- D. has a job that is always boring.
- E. earns a lot of money.

1	2	3	4

Speaking


5 📸 Work in pairs. Talk about the workplaces where you live.

Are there any factories in our town? Where are they?

> There's a factory on Przemysłowa Street. There's a factory near the train station, and ...

Save the Sea: Episode 1 – They're with the dolphins!

Lesson objective: Grammar: have to: questions and short answers, wh- questions





Alfie: Do you really recycle all types of plastic? Of course, we do! We take recycling from warehouses, factories, hospitals and banks... We know how to recycle.

Alfie: That's great. We have to protect the environment.

Plastic is very bad for wildlife.

Soon, they're with the dolphins!

GLOSSARY

pollution – zanieczyszczenie

protect the environment – chronić środowisko

recycle – przetwarzać (śmieci)

recycling - recykling; śmieci (do ponownego

przetworzenia)

wildlife – dzikie zwierzęta, dzika przyroda

Quick check

🚱 👊 Listen to the names of places. Stand up when you hear a workplace.



We're in a rush, Alfie. Do you have to

finish your work today?


Alfie: No. I don't.

Ella: Do you have to take the recycling out?

Alfie: Yes, I do. The recycling van is here now.







USEFUL!

How do you say these phrases in Polish?

- 1 We're in a rush.
- See you soon!
- 3 Sorry I'm late!

Grammar presentation

Read and listen to Episode 1. Are Dan and Dave good at recycling?

Comprehension

- 2 Match the beginnings of the sentences with the correct endings. Write the answers in your notebook.
 - 1 At the beginning, Alfie is
 - 2 In the big plastic bags,
 - 3 There are
 - 4 Dan and Dave put all the recycling
- a dolphins in the sea.
- **b** there are things for recycling.
- c in the sea.
- d in the office.



Work in pairs. Say Grammar apps for you and they. In your notebook, write a Grammar app for she.

Grammar practice

Ella:

- 4 In your notebook, change the sentences to questions. Then write the answers.
 - 1 She has to work in a factory. (/)
 - 2 They have to cook dinner. (X)
 - 3 You have to wash the windows. (\(\sqrt{} \)
 - 4 He has to walk the dog. (X)

Listening

- 6 1.13 Listen to an interview with a worker. Point at the correct answers.
 - 1 Where does the man work?
 - a In an office.
 - **b** In a warehouse.
 - c In a hospital. /
 - 2 What does the man have to do?







3 What does the man think of the people at his workplace?











n pairs, complete these chores. Can you add some more?

tidy my ... ■ vacuum the ... wash the ... • make my ... • walk the ... look after my ... • dust the ... • iron the ... wash the ... • take the ... out • feed the ...

Game

- 8 Work in pairs. Play Who's the most helpful?
 - 1) Zadawajcie sobie na zmiane pytania o wasze obowiązki domowe.
 - 2) Za każdą pozytywną odpowiedź gracz dostaje jeden punkt.
 - 3) Podliczcie punkty, aby zobaczyć, kto częściej pomaga w domu.

Do you have to take the rubbish out?

Yes. I do.

5 In your notebook, complete the interview, using the words in brackets and the correct form of *have to*.

Interviewer: Ella, you're a marine scientist. Tell me about your job.

I' (do) experiments in a laboratory. Interviewer: 6 Alfie (work) in the office

12 (check) that the fish and other animals are OK.

Interviewer: 3 you (work) in an office?

Ella:

Yes, I⁴ _____. I⁵ _____ (work) in the office on Monday and Wednesday.

on those days?

Ella:

office on Tuesday and Thursday.

Train your brain!

Hi! Here's your first brain workout!

Lesson objective: Revision of lessons 1-4

What jobs are they? Write the answers in your notebook.



- 2 * Work in pairs. In turns, play Lucky finger.
 - Uczeń A zamyka oczy i wskazuje palcem osiem części wyrazów umieszczonych poniżej.
 - Uczeń B zapisuje wylosowane przez ucznia A części wyrazów. Następnie próbuje ułożyć z nich nazwy zawodów.

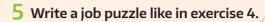


3 Solve the puzzle. What is each person's job? Write the answers in your notebook.



- 1 The engineer is next to the office.
- 2 The manager is next to the office. She isn't next to the hospital.
- 3 The cashier is in front of one of the places. She isn't in front of the warehouse.
- 4 The scientist is in front of one of the workplaces.
- 5 The nurse isn't next to the office.
- 4 Read about the job. One sentence is false find it and guess the job.





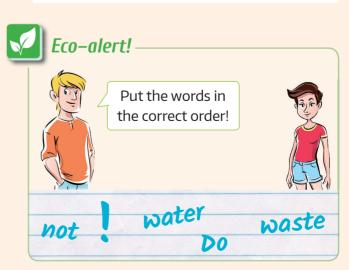
- Wybierz dla siebie zawód i napisz cztery zdania opisujące twoje obowiązki, w tym jedno fałszywe. Użyj have to.
- Przeczytaj zdania koledze/koleżance z łatwki. Poproś o odgadnięcie, jaki to zawód i które zdanie jest fałszywe.
- 3) Zamieńcie się rolami.

Use of English

6 Przeczytaj opis ilustracji. Uzupełnij każdą lukę (1–4) jednym wyrazem, tak aby powstał tekst zgodny z ilustracją. Zapisz odpowiedzi w zeszycie.



In this photo, there is a woman and a man. They are 1 the kitchen. The man is a plumber and he wants to 2 the leak. He's got blue work clothes. The woman is next to the man. She's got a white top, pink and brown shoes. She wants to make lunch for her children so the plumber 4 to hurry up!




lesson 6

On the Internet

Lesson objectives: Functions: talking about likes and dislikes; suggesting; Grammar: gerunds after like, hate, love, don't mind and don't like

Listen and read. In your notebook, write the answers in the box below in order from positive to negative.



No, not really. • Yes, I really do. • Yes, I do. • I don't mind it. • No, I hate it.



I love / like / don't mind / don't like / hate fixing things.

Write the numbers 1–8 in your notebook. Listen and draw a correct face next to each number.



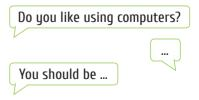
- naking things
- 2 fixing things
- 3 looking after animals
- 4 using computers
- 5 chatting to people
- 6 helping people
- 7 doing experiments
- 8 doing maths

3 in pairs, choose the best job for Naomi.

She can't be a plumber, because she doesn't like fixing things.

That's true. Perhaps she should be a ...

4 •• Work in pairs. In turns, ask each other Do you like ...? questions with the activities in exercise 2. Answer them and suggest jobs for each other.



Work in groups. Ask three other students the questions you asked in exercise 4. Suggest jobs for each other.

Around the world

Lesson objective: Culture: unusual jobs



1 Disten and read. Match the texts with the photos. Write the answers in your notebook.



1 Professional pusher, Japan

The trains in Tokyo, the capital of Japan, are usually full at rush hour – and some stations have a pusher to push more passengers on the train. You have to be strong for this job.

2 Bicycle fisherman, The Netherlands

There are more than 800,000 bikes in Amsterdam, the capital of the Netherlands. Every year, about 15,000 bicycles end up in the canals. If you like diving, it's a good job.

3 Queen's Piper, England

If you're good at playing the bagpipes, think about a job as the Queen's Piper. You have to play the bagpipes outside the Queen's rooms every day. She visits all her palaces and houses every year, so you have to travel a lot.

4 Garbage detective, Germany

There are very strict laws about recycling in Germany. The garbage detectives give a warning or a fine to people who don't recycle things correctly. You have to be quick and clever for this job.

5 Mermaid, The United States

In big aquariums in the United States, you can earn good money as a mermaid. You have to put on a mermaid outfit and you have to swim among the fish. You have to be good at swimming and you have to like travelling.



Glossary

bagpipes – dudy **end up** – kończyć **fine** – mandat

rush hour – godziny szczytu

strict law – surowe

prawo

2 Read the texts again and answer the questions in your notebook.

In which texts is there something about:

- a types of transport?
- c recycling?
- b music?
- d travelling?
- 3 Read what the girl says and choose a job for her on this page.



Flove working outdoors, and I like watching fish – I've got some fish at home. I can swim very well, but I'm not good at dancing, and I don't like the idea of dancing and people watching me. I think recycling is very important.

4 Work in groups of four or five. Imagine you have one of the jobs from exercise 1. Tell your group about your job.

What is your job? • Do you like it?
What do you have to do?
What do you like doing?

Discover more!

5 Read about one or two unusual jobs on the Internet. Then make a poster about the jobs.



Tips

W opisie zawodu uwzględnij:

- jego nazwę,
- obowiązki, jakich wykonywania wymaga,
- co powinna lubić osoba wykonująca ten zawód (np. You have to like dancing.).

Revision workout

Lesson objective: **Revision of lessons 1–6**

🥰 Vocabulary & Speaking

1 Answer the questions in your notebook.

- 1 Who gives change to customers in a supermarket?
- 2 Who builds bridges?
- 3 Who does experiments?
- 4 Who helps people with the law?
- 5 Who gives instructions?
- 6 Who grows crops?
- 7 Who fixes leaks?
- 8 Who looks after patients?

8

2 In your notebook, complete the sentences with the correct words in the box.

police station • warehouse farm • fire station • bank • office recycling centre • hospital

- 1 My brother is a farmer. His _____ is in this village.
- 2 My sister is a police officer. She works at that
- 3 My mother is a nurse. She works at this
- 4 My father is a businessman. He works in that

4

3 ★ In your notebook, write questions and answers.

your sister / like / do / maths / ?

She / 😉 it.

your brother / like / to people / chat /?



3 you / like / fix / things / ?



4 your parents / like / go out /?





Vocabulary & Speaking: ______/20



F Grammar

4 In your notebook, complete the sentences with the correct forms of the words in brackets.

- 1 My brother _____ (not have to, wear) a uniform at his school.
- 2 My sister (have to, study) for the exams.
- 3 Plumbers _____(not have to, fix) cars.
- 4 Cashiers (have to, give) change to customers.
- 5 I (not have to, take) the rubbish out.
- 6 We (not have to, walk) the dog.



5 In your notebook, write the words in the correct order to make questions.

- 1 walk / does / to school / your brother / have to /?
- 2 your sister / tidy / does / her room / have to /?
- 3 work / have to / your parents / in an office / do / ?
- 4 get up / what time / you / do / in the morning / have to /?
- 5 have to / does / what / at home / your brother / do / ?
- 6 you / what / today / do / have to / do /?



Use of English

6 ★ Przeczytaj tekst. Wybierz odpowiedź A, B lub C, tak aby poprawnie uzupełnić luki (1–4). Zapisz odpowiedzi w zeszycie.

Harry Lawson is an underwater farmer!
He '_____ visit the farm every day to
make sure the seaweed is OK. People
use seaweed '_____ food and they buy
it from Harry. He has to '____ early every day
to visit the farm. He doesn't '____ getting up
early. He loves visiting the underwater farm.

- 1 A. has to B. have to C. don't have to
- 2 A. for B. to C. of
- 3 A. gets up B. getting up C. get up
- 4 A. feel B. mind C. know

8

Grammar: <u>/20</u> /20 **Total**: /40

Vocabulary summary

Jobs

cashier kasjer/kasjerka
engineer inżynier/inżynierka
farmer rolnik/rolniczka
lawyer prawnik/prawniczka
nurse pielęgniarz/pielęgniarka
plumber hydraulik/hydrauliczka
scientist naukowiec/naukowczyni
sports centre manager
kierownik/kierowniczka
centrum sportowego

Job activities

build bridges budować mosty
do experiments przeprowadzać
eksperymenty
fix leaks naprawiać cieknące rury
give change to customers
wydawać klientom resztę
give instructions wydawać
polecenia
grow crops and milk cows
uprawiać rośliny i doić krowy
help people with the law
pomagać w kwestiach prawnych
look after patients opiekować się
pacjentami

Workplaces

airport lotnisko

bank bank
factory fabryka
farm farma, gospodarstwo rolne
fire station remiza (strażacka)
hospital szpital
office biuro
police station komisariat,
posterunek
post office poczta (budynek)
recycling centre zakład
segregacji odpadów
town hall ratusz, urząd miejski
warehouse magazyn

Useful!

spóźnienie.

We're in a rush. Śpieszymy się.See you soon! Do zobaczenia wkrótce!Sorry I'm late. Przepraszam za

On the Internet

I love ... Uwielbiam...
I like ... Lubię...
I don't mind ... Nie przeszkadza mi...
I don't like ... Nie lubię...
I hate ... Nienawidzę...
Yes, I really do. Tak, naprawdę lubię.
Yes, I do. Tak, lubię.
I don't mind it. Nie mam nic przeciwko.
No, not really. Nie, nie za bardzo.
No, I hate it. Nie, nienawidzę tego.

Other

agree zgadzać się at the beginning na początku **bagpipes** dudy capital stolica chat rozmawiać **check tickets** sprawdzać biletv chef szef kuchni chemicals chemikalia common popularny cook kucharz count money liczyć pieniądze customer klient difference różnica disagree nie zgadzać się dive nurkować earn a lot of money zarabiać mnóstwo pieniędzy end up kończyć enjoy lubić **fine** mandat fisherman rybak garbage detective inspektor odpadów give medicine to patients dawać pacjentom lekarstwa quest gość helpful pomocny humour humor interview wywiad job praca, zawód look after opiekować się look for criminals szukać przestępców make the beds ścielić łóżka

manager kierownik/menedżer

marine scientist badacz mórz mermaid syrena outfit strói perhaps być może pipes rury **polite** uprzejmy pollution zanieczyszczenie protect the environment chronic środowisko pusher upychacz (kolejowy) put out fires gasić pożary **Oueen's Piper** królewski dudziarz raise your voice podnosić głos recycle przetwarzać (śmieci) **recycling** recykling; śmieci (do ponownego przetworzenia) recycling centre manager kierownik zakładu segregacji odpadów rubbish śmieci rude nieuprzejmy rush hour godziny szczytu save the sea ratować morze seaweed wodorosty **shelf** półka strict law surowe prawo **tov car** zabawkowy samochodzik twist one's tonque połamać sobie język uniform uniform warning ostrzeżenie waste odpady wear a name badge nosić identyfikator weather pogoda website strona internetowa wheel koło wildlife dzikie zwierzęta, dzika przyroda work pracować worker pracownik workplace miejsce pracy

have to: affirmative

Gdy mówimy o obowiązkach, używamy konstrukcji have to. W zdaniach twierdzących w trzeciej osobie liczby pojedynczej (he, she, it) używamy has to.

Affirmative

I have to work every day.
You have to work every day.
He has to work every day.
She has to work every day.
It has to work every day.
We have to work every day.
You have to work every day.
They have to work every day.

Short forms

Have to / Has to nie ma form skróconych.

have to: negative

W zdaniach przeczących z *have to* dodajemy *don't* lub *doesn't*.

Negative

I don't have to work every day.
You don't have to work every day.
He doesn't have to work every day.
She doesn't have to work every day.
It doesn't have to work every day.
We don't have to work every day.
You don't have to work every day.
They don't have to work every day.

Short forms

don't = do not doesn't = does not



Choose your grammar project!

Project 1 Grammar Snaps

1 Make your own grammar snap.

- Wybierz dowolne zagadnienie gramatyczne z rozdziału 1.
- Znajdź zdjęcie lub rysunek, które pomogą ci zilustrować wybrane zagadnienie gramatyczne.



I have to give you a VERY BIG injection.

have to: questions and short answers

Pytania z have to tworzymy, dodając Do lub Does na początku pytania. Na pytania odpowiadamy, używając krótkich odpowiedzi z: do / does lub don't / doesn't.

Question Short answer

Do I have to work? Yes, do. /

No, I don't.

Do you have to work? Yes, you do. /

No, you **don't**.

Does he have to work? Yes, he does. /

No, he doesn't.

Does she have to work? Yes, she does. /

No, she doesn't.

Does it have to work? Yes, it does. /

No, it doesn't.

Do we have to work? Yes, we do. /

No. we **don't**.

Do you have to work?

Yes, you **do**. /

Do they have to work?

No, you **don't**.

e to work? Yes, they do. /

No, they **don't**.

have to: wh- questions

Pytania szczegółowe tworzymy, dodając zaimek pytający przed *do* lub *does*.

When do you have to get up?

What do you have to do on Saturday?

Where does she have to go?

love / like / don't mind / don't like / hate + gerund

Po czasownikach: *love / like / don't mind / don't like / hate* używamy czasowników z końcówką *-ing*.

I love / like / don't mind / don't like / hate fixing things.

Project 2 My amazing job

2 In your notebook, write about your future job.

- Wyobraź sobie siebie za 20 lat. Opisz swoją pracę oraz swój typowy dzień w pracy.
- 2) W opisie odpowiedz na pytania:
 - 1 What is the name of your job?
 - 2 What do you have to do in your job?
 - 3 What do you like doing at/in your workplace?
 - 4 What do you hate doing at/in your workplace?

Every day, now and tomorrow

We don't like lesson 1 our prize!

Lesson objective: Vocabulary: objects in the house (1)



Vocabulary presentation

- Listen, repeat and find the objects in the BrainyPost. Point at the objects and say their name.
- Work in pairs. Describe the objects in exercise 1. Use the words in the box.

huge small ugly OK quite nice • old-fashioned

I think that the sofa is huge.



_ife skills: Things you don't want

Make a list of six things from your room you don't want. In pairs, decide what to do with them.

Throw it away. Try to fix it. Give it to a friend. • Give it to charity. Put it in a garage sale.

Vocabulary practice

3 Complete the text in your notebook.

Mum and dad got their prize today.

manchestergirl349

The 1c d is a horrible colour, the 2w e and the 3s <u>a</u> are too big and the back of the ⁴m <u></u> r is broken. The ⁵b <u></u> ds and **c** ns are the wrong size. We can use the 'sh f, the 'r g and the 9t s, but the cushions are for babies! We can't use the 10ar___r with all those flowers - and where can we put the old-fashioned "b se? It's huge!





Phonics twister -

Listen and repeat.

A shoe shelf for Sally,

Some sock shelves for Sammy,

Share seven shelves for shoes and socks,

Say shoes, shelves, socks, then say 'stop'!

Listening

4 (1) Listen to mum and dad talking about the furniture from Fantastic Furniture. In your notebook, match each object (1–12) with mum and dad's decision (a-d).

1 a

1	cupboard	5	curtains	9	shelf
2	wardrobe	6	armchair	10	cushion
3	mirror	7	rug	11	sofa

4 blinds

8 towel

12 bookcase



paint it

put it in the bathroom





put it in a garage sale

put it in the bedroom

Look

one shelf - two shelves

Reading

5 Read this email from Tania (*manchestergirl*349) to her friend. In your notebook, match the parts of the email with the descriptions in the box.

- 1 Hi Lana,
- 2 There's a garage sale at my house on Saturday! It's from 10:00 to 2:00.
- 3 We've got lots of things for sale! There is a huge bookcase, a big sofa, and a big wardrobe. My parents want to sell some rugs too, six cushions, some blinds and some curtains.
- 4 I've got a lot of my old stuff in the garage sale too. There are some old books, some old CDs and some clothes I don't like. I hope someone buys them! That horrible shelf for my books is in the sale too.
- 5 Can you come and help me on Saturday? I have to tidy up the garage before the sale. Can you come at about 9:00?
- 6 See you soon, I hope! Tania
- a rzeczy osobiste Tani na sprzedaż
- **b** informacje o wyprzedaży garażowej
- prosba o pomoc
- meble i przedmioty, które sprzedają rodzice
- pożegnanie
- przywitanie

Writing

6 TRead the task and write an email in your notebook.

Pomagasz w organizowaniu wyprzedaży garażowej w swoim domu. W e-mailu do anglojęzycznego kolegi:

- opisz, co sprzedają twoi rodzice,
- napisz, jakie przedmioty ty sprzedajesz i wyjaśnij, dlaczego,
- poproś kolegę o pomoc w przygotowaniach.

Hi

There's a garage sale at my house on Saturday! It's from 10:00 to 2:00. ...



- Napisz 2-3 zdania do każdego podpunktu.
- Użyj maksymalnie 120 słów.

We're doing up the house!

Lesson objective: **Grammar: Present continuous and Present simple: affirmative and negative; Present continuous for temporary actions**



Listen and put your hand up if you have this thing in your bedroom.

Grammar presentation

1 Listen and read. What are mum, Sara, and dad doing now?



We're all busy. My mum is **painting** the cupboard right now. She often **paints** the furniture. My sister, Sara, **isn't painting**. She **doesn't often help** in the house, but she **is putting up** the new curtains now. I always **sleep** in the small bedroom, but I can't sleep there this week. Right now, dad **is putting** a big wardrobe in my bedroom. I'm **sleeping** in the living room this week!



put up = zawiesić np. na ścianie do up = odnawiać, remontować



Work in pairs. Say *Grammar apps* for *he* and they. In your notebook, write a *Grammar app* for *you*.

Grammar practice

- In your notebook, write sentences, using the words given.
 - 1 My parents / <u>sometimes</u> / sit / on the sofa /. / they / not sit / on the sofa / <u>right now</u> /. / they / put / some books in the bookcase / <u>at the moment</u> /.
 - 2 My sister / often / tidy / her wardrobe / on Saturday /. / she / not tidy / her wardrobe / now /. / she / clean / the blinds / at the moment /.

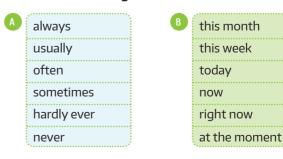


Grammar practice

- 4 Choose the correct words. Write the answers in your notebook.
 - 1 I usually do / am doing my homework in my bedroom, but this week I do / am doing my homework at my friend's house.
 - 2 My dad **goes** / **is going** to work by bus this week, but he usually **goes** / **is going** by car.
 - 3 My two sisters hardly ever watch / are watching television in the evening, but this week, they watch / are watching the Olympics every night.

Speaking

Work in pairs. In turns, choose two words (one from box A and one from box B) and make affirmative or negative sentences with them.



Usually, <mark>today</mark>.

I usually go to school on foot. I'm not wearing blue socks <mark>today</mark>.

The taps are on the fridge!

Lesson objective: Vocabulary: objects in the house (2)

Vocabulary presentation

1 🚷 1.22 🖰 Listen and repeat. Work in pairs. In turns, say and spell the words.





cooker

How do you spell radiator?

radiator

R-A-D-I-A-T-O-R.

shower

Vocabulary practice

2 In your notebook, complete the description of the pictures.







1 The taps are on the fridge.

Work in pairs. In turns, mime the actions of using the objects and guess what the object is.

washing

machine

You're using a dishwasher.

That's right.

Listening

4 Usłyszysz dwukrotnie rozmowę telefoniczną z hydraulikiem. Na podstawie informacji zawartych w nagraniu uzupełnij luki 1–4 w poniższej notatce. Zapisz odpowiedzi w zeszycie. Luki należy uzupełnić w języku angielskim.

Work order no. 21			
Work	• put in <u>Lan</u> in the bathroom		
	• put in 2 in the kitchen		
Start on	³ <u></u>		
Finish on	4 <u>£</u> 0		

Game

- 5 ** Work in groups of four or five. Play What do I want to use?
 - Uczeń A wybiera przedmiot z ćwiczenia 1. i wymyśla podpowiedź.
 - 2) Pozostali uczniowie odgadują przedmiot.
 - 3) Uczeń, który odgadnie, przejmuje rolę ucznia A.

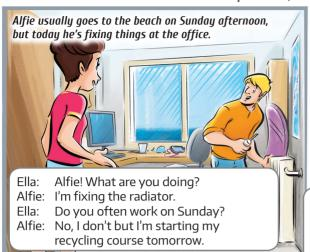
Oh no! My clothes are all dirty. What do I want to use?

You want to use the washing machine!

量2 lesson 4

Save the Sea: Episode 2 – *Are you diving this afternoon?*

Lesson objective: **Grammar: Present continuous and Present simple: questions and short answers:** wh- questions; Present continuous for future arrangements





me now. Look! They're at the harbour.



Alfie Oh yes. But what's that boat?

Ella: That's odd ... There's a washing machine, and a fridge, and an old bath, and a washbasin! What are they up to?

Alfie: No idea! I have to take a photo of this.





GLOSSARY

collect – zabrać, odebrać

odd – dziwne

recycling course – kurs recyklingu/segregacji śmieci

USEFUL!

Complete the sentences in your notebook.

2 What are they ______to?

3 <u>little thing!</u>

4 There's something going on.

🚺 Quick check

1,24 Listen to the words and say kitchen, bathroom, or both.

Grammar/presentation

1 Read and listen to Episode 2. What is strange about the boat?

Comprehension

In your notebook, write what happens in Episode 2. Use Polish.

Present simple: questions and short answers Do you often work on Sunday? Yes, I do. / No, I don't. Present continuous: questions and short answers Are you working now? Yes, I am. / No, I'm not. Present simple: wh- questions What do they do? They recycle rubbish. Present continuous: wh- questions What are you doing? I'm fixing the radiator. >>>> Grammar summary on page 31

Work in pairs. Say the *Grammar app* for *he*

Grammar practice

4 Complete the questions about Alfie and Ella, using the words given. Write the answers in your notebook.

FIX

- 1 Alfie often the radiator?
 No, he doesn't.
- 2 Alfie https://www.now.

DO

- 3 What Alfie now? He's fixing the radiator.
- 4 What Alfie usually on Sunday afternoon? He goes to the beach.

WORK

- 5 Alfie and Ella often on Sunday? No, they don't.
- 6 _____ Ella ____ now? No, she isn't.

DIVE

- 7 Alfie and Ella often on Sunday? Yes, they do.
- 8 Alfie and Ella now?

Grammar app

Present continuous for future arrangements

I'm starting my recycling course

tomorrow. next week. on Monday.

>>> Grammar summary on page 31

Grammar practice

In your notebook, plan a *Do up your house* weekend. Write three activities for your family to do.

My father is putting in a new bath on Saturday morning.

Listening

- 6 Usłyszysz dwukrotnie fragment wywiadu dotyczącego remontu domu.
 Na podstawie informacji zawartych w nagraniu odpowiedz krótko na pytania 1–3. Na pytania należy odpowiedzieć w języku angielskim.
 Zapisz odpowiedzi w zeszycie.
 - 1 What season of the year is it?
 - 2 Which room are his family painting this year?
 - 3 What are they buying on Thursday?

Everyday activities

7 Work in pairs. In your notebook, make a list of 10 activities you do every day. Student A asks a question with What ...?, Where ...? or What time ...? and student B answers. Change roles.

1 have breakfast, 2 have lunch, 3 ...

Where do you usually have lunch?

I usually have lunch in the canteen.

Game

- 8 •• Work in pairs. Play *Usually, this week, next week.*
 - Uczniowie w parach wybierają wspólnie jedno pytanie z ćwiczenia 7. i zapisują je w zeszytach.
 - 2) Uczniowie wymyślają wspólnie trzy śmieszne odpowiedzi z *usually, this week* i *next week*.
 - 3) Uczniowie czytają swoje zdania całej klasie.
 - 4) Klasa wybiera najśmieszniejsze odpowiedzi.

I usually have lunch at home.

This week, I'm having lunch in a forest.

Next week, I'm having lunch in the garage.

Train your brain!

Is your brain working again now? Here's our second brain workout.



Lesson objective: Revision of lessons 1-4

In your notebook, match one or more household objects with each sign.



Caution Hot surface

NOTICE Leave the door open when not in use

Please ... DO NOT LEAVE **DIRTY DISHES HFRF**

2 Read the text and answer the questions in your notebook.



- 1 How much is the mirror in the sale?
- 2 You've got £70. What can you buy in the sale?
- 3 I'm buying the cupboard, the wardrobe and the mirror. How many free cushions can I get?

4 Draw a Job Swap picture and write about it in your notebook.

Use of English

- 5 Przetłumacz na język angielski fragmenty podane w nawiasach. Wymagana jest pełna poprawność ortograficzna. <u>Uwaga!</u> W każdą lukę możesz wpisać maksymalnie trzy wyrazy. Zapisz odpowiedzi w zeszycie.
 - 1 (Czy oni remontują) up their living room every year?
 - 2 (Czy wieszasz) up the mirror right now?
 - 3 (Czy on naprawia) _____ the radiator this week?
 - Where (wyjeżdżasz) ______ next week?



3 In your notebook, write sentences about the people in the pictures. Use the words in the boxes.

JOB SWAP!





do experiments • read law books

She usually ... but today she ...





look after animals • look after patients

He usually ... but today he ...

At home

Lesson objectives: Functions: offering to help, saying thank you, asking a favour; Vocabulary: using objects in the house

1 Listen and read the dialogues. In your notebook, complete the table with sentences from the dialogues.

Offering help	1 <u>£</u> g	2 <u>£</u> j
Saying thank you	3 L i	4 🖾





Vocabulary presentation

- 2 1.28 Listen and repeat the pairs of opposite phrases. Can you guess what they mean?
 - 1 load the dishwasher unload the dishwasher
 - 2 put the washing in the washing machine take the washing out of the washing machine
 - 3 turn the radiator on turn the radiator off
 - 4 turn the radiator up turn the radiator down
 - 5 open the curtains close the curtains
- 3 Complete the sentences in your notebook.



Boy; Do you 1 2 ?

Father: Yes, please.

Can 2 2 ?

Boy: Sure, 3______.

Father: Thanks.

That's 4_______.

Language functions

- Usłyszysz dwukrotnie cztery wypowiedzi (1–4). Do każdej z nich dobierz właściwą reakcję (A–E). Zapisz odpowiedzi w zeszycie. <u>Uwaga!</u> Jedna reakcja została podana dodatkowo i nie pasuje do żadnej wypowiedzi.
 - A. Flat 3, London Road.
 - B. Fine, thanks.
 - C. I'm sorry, I don't know.
 - D. Yes, please. Can you put the food in the fridge?
 - E. Medium.

1	2	3	4
<u> </u>	<u> </u>	<u> </u>	

4 🍰 Work in pairs. In turns, act out the dialogues for situations 1–6.













Do you want a hand?

Oh yes, I do. Can you ...?

Around the world

Lesson objective: Culture: charity shops in the UK



1 (2) 1.30 Listen and read the article about charity shops. Guess the meaning of the phrases in bold.

Charity shops in the UK



This is one of the 600 Cancer Research UK charity shops in the UK.

There are about 11,000 charity shops in the UK. You can usually find them in the centre of a town. Some of the biggest **charities** in the UK have charity shops, like the British Heart Foundation, Cancer Research UK, Oxfam and the British Red Cross. Some smaller charities have charity shops too.

People **donate** clothes, furniture, books, CDs and other things to charity shops. The shops sell them and **the money goes to charity**. Here are some typical charity shop customers:



We're going to a fancy dress party tomorrow — so we're looking for some funny old clothes that we can wear. You can usually **find some bargains** at a charity shop.

- Work in pairs. In your notebook, write three (or more) ways that charity shops are different from other shops you know.
 - 1 Charity shops are cheap.
- Read the text again. In your notebook, write T (*True*) or F (*False*) for sentences 1–6.
 - 1 All charity shops are in town centres.
 - 2 There are 600 charity shops in the UK.
 - 3 Sara and Frank want to buy clothes for a party.
 - 4 Daniel wants to buy old CDs.
 - 5 Daniel thinks the prices are good.
 - 6 Emma is donating books and furniture.



I love **vinyl records** and charity shops are the best places to find them. They have lots of old CDs too, but I'm looking for old vinyl records now. You can't **beat the prices** in charity shops.



I sometimes buy books or furniture in charity shops, but today I'm not buying anything, I'm donating a few things. I've got five dresses here. They're all good quality but I never wear them.

Donating is a good way to help a charity.

Listening!

4 Listen to four people talking about charity shops. In your notebook, write the answers to questions a-d.

Who

- a is talking about the people working in charity shops?
- b has got something that is very expensive now?
- c is talking about the different things you can buy?
- d is talking about the prices in charity shops?

Discover more!

Work in groups of three or four. Choose a charity in England. Design a leaflet (*ulotka*) for the charity shop.

Oxfam • British Heart Foundation
Cancer Research UK
The British Red Cross



- Poszukajcie informacji na oficjalnej stronie internetowej organizacji.
- Napiszcie, co można kupić w sklepie.
- Podajcie kilka powodów, dla których warto odwiedzić sklep.
- Ozdóbcie ulotkę zdjęciami lub rysunkami.

Lesson objective: **Revision of lessons 1–6**

Do our Revision workout.



Vocabulary & Speaking

1 In your notebook, write the names of the objects in the pictures.



- 2 Guess the objects in the house.Write the answers in your notebook.
 - 1 It's in the kitchen. Water comes out of it.
 - 2 It's in the kitchen. It's under the tap.
 - 3 You stand under it to get clean.
 - 4 It's a machine that washes plates.
 - 5 You can keep food in it for a few days.
 - 6 You cook food on it.

3 ★ ♣ In your notebook, complete the sentences. Use the words in the box. Then act out the dialogue in pairs.






Vocabulary & Speaking: 20



- 4 In your notebook, complete the sentences with the correct forms of the verbs in brackets.
 - 1 My brothers (watch) a film this evening.
 - 2 My dad (not clean) the mirror right now.
 - your sister (paint) the table now?
 - 4 _____ you ____ (go out) with your friends today?
 - 5 Why _____ the plumber _____ (fix) the tap? Because it's leaking.
 - 6 What cashiers (do)? They give change to customers.
- 5 In your notebook, complete the dialogue with the correct forms of the verbs in brackets.



Yes, we are. We ²______ (not usually go) on holiday in July, but this year we ³______ (fly) to the USA.

Wow! That's exciting. Where 4 _____ you ____ (stay)?

In a hotel in New York.

How long 5 **L** you **L** (stay) in New York?

For two weeks. What about you?

My brother ⁶ **(always invite)** the family to his house by the sea.

Lucky you!

6 ★ In your notebook, write questions for these answers.

1 A: <u>Lan</u> Tom <u>Lan</u>?

6

- B: No, he isn't coming to the cinema on Saturday.
- 2 A: _____ Tom and his friend _____?
 - **B**: Yes, they're studying for a biology test now.
- 3 A: _____ Tom _____?
 - B: He walks to school five times a week.
- 4 A: Tom's sister ?
 - B: She's having dinner with her family this evening.

Grammar: //20

Total: 🔊 /40

Vocabulary summary

Objects in the house (1)

armchair fotel
blinds rolety, żaluzje
bookcase biblioteczka
cupboard szafka
curtains zasłony
cushion poduszka (np. na kanapie)
mirror lustro
rug dywanik
shelf półka
sofa sofa, kanapa
towel ręcznik
wardrobe szafa

Objects in the house (2)

basin umywalka
bath wanna
cooker kuchenka
dishwasher zmywarka
freezer zamrażarka
fridge lodówka
heater grzejnik
radiator kaloryfer
shower prysznic
sink zlew
tap kran
washing machine pralka

Using objects in the house

close the curtains zasunąć zasłonki load the dishwasher włożyć

naczynia do zmywarki

open the curtains rozsunąć zasłonki

put the washing in the washing machine włożyć pranie do pralki

take the washing out of the washing machine wyjąć pranie z pralki

turn the radiator down zmniejszyć temperaturę na kaloryferze

turn the radiator off wyłączyć kaloryfer

turn the radiator on włączyć kaloryfer turn the radiator up zwiększyć

temperature na kaloryferze
unload the dishwasher

wypakować naczynia ze zmywarki

Useful!

No idea! Nie mam pojęcia!

Poor little thing! Biedactwo!

There's something fishy going on.
Coś podejrzanego się tu dzieje.

What are they up to? Co oni
kombinuja?

At home

Do you need any help?
Czy potrzebujesz pomocy?
Do you want a hand? Pomóc ci?
Sure, no problem. Pewnie, nie ma sprawy.

Thanks, that's a great help.
Dziękuję, bardzo mi pomożesz.
Thanks, that's very good of you.
Dziekuję to bardzo milo z twoie

Dziękuję, to bardzo miło z twojej strony.

Other

always zawsze
at the moment w tym momencie
bargain okazja
beat the prices przebijać ceny
broken popsuty, złamany
busy zajęty
caution uwaga
charity organizacja charytatywna
charity shop sklep charytatywny
collect zabrać, odebrać
competition konkurs
dish naczynie
do up odnawiać, remontować
donate ofiarowywać, oddawać
(coś na cele charytatywne)

expensive drogi

fancy dress party bal przebierańców flat mieszkanie **furniture** meble garage sale wyprzedaż garażowa harbour port, przystań hardly ever rzadko horrible okropny, straszny **hot surface** goraca powierzchnia huge ogromny invite zapraszać law book ksiażka prawnicza. kodeks **medium** średni, średniej wielkości **never** nigdy **notice** powiadomienie **odd** dziwne often często old-fashioned staromodny **price** cena **put up** zawiesić (np. na ścianie) quality jakość **recycling course** kurs recyklingu right now w tej chwili sale wyprzedaż season pora roku **sell** sprzedawać **share** dzielić się, współdzielić size rozmiar sometimes czasem stay zostawać, nocować (np. w hotelu) **stuff** rzeczy, graty swap zamiana this month w tym miesiącu this week w tym tygodniu throw away wyrzucić coś tidy up sprzątać today dzisiaj ugly brzydki

usually zazwyczaj

vinyl record płyta winylowa

Present continuous

Affirmative

I'm studying. You're studying. He's studying. She's studying. It's studying. We're studying. You're studying. They're studying.

Ouestion

Am I studying? Are you studying? Is he studying? Is she studying? Is it studying? Are we studying? Are you studying? Are they studying?

Wh-auestion

What are you studying? I'm studying maths.

Negative

I'm not studying. You aren't studying. He isn't studying. She isn't studying. It isn't studying. We aren't studying. You aren't studying. They aren't studying.

Short answer

Yes, I am. / No, I'm not. Yes, you are. / No, you aren't. Yes, he is. / No, he isn't. Yes, she is. / No, she isn't. Yes, it is. / No, it isn't. Yes, we are. / No, we aren't. Yes, you are. / No, you aren't. Yes, they are. / No, they aren't.

Why are you studying? Because my exam is tomorrow.

Present simple

Affirmative Negative I study. I don't study. You **study**. You don't study. He studies. He doesn't study. She studies She doesn't study. It studies. It doesn't study. We study. We don't study. You **study**. You don't study. They **study**. They don't study.

Ouestion

Do I study? Do you study? Does he study? Does she study? Does it study? Do we study? Do they study?

Wh-question

What do you study? Why do you study?

Short answer

Yes, I do. / No, I don't. Yes, you **do**. / No, you **don't**. Yes, he does. / No, he doesn't. Yes, she does. / No, she doesn't. Yes, it **does**. / No, it **doesn't**. Yes, we **do**. / No, we **don't**. Yes, they do. / No, they don't.

Answer

I study maths.

Because I want to get good grades.

Present continous and Present simple

Czasu Present continuous używamy, gdy mówimy; o czynnościach, które - o tym, co się

dzieje teraz.

wyrażenia: now, right now, at the

Typowe

moment.

He's reading a book right now. wykonujemy regularnie, ale tylko w określonym czasie.

Typowe wyrażenia: today, this week, this month. He's studying for a test

this week

o uzgodnionych planach.

Typowe wyrażenia: tomorrow, next week, next month, next year, a także: on 12th July, on Monday, in April, in 2023.

He's starting a new job on Monday.

Czasu **Present simple** używamy, gdy mówimy o czynnościach, które wykonujemy regularnie.

Typowe wyrażenia: **never**, **hardly** ever, sometimes, usually, always, a także: every day/week/month, once/twice a week, three times a week itd.

He hardly ever reads books.

Project 1 Grammar Snaps

Make your own grammar snap.

- 1) Wybierz dowolną różnicę pomiędzy czasem *Present continuous* a Present simple.
- 2) Znajdź zdjęcie lub rysunek, które pomogą ci zilustrować wybrane zagadnienie gramatyczne.

Project 2 Crazy home makeover!

Imagine your family are doing up your house/flat this week. Write about the plans for every day. Make it as crazy as you want!

Today, my mother is painting the kitchen pink! Tomorrow, my father is ...

Choose your grammar project!





Listening

This speaker

- A. sometimes works late at night.
- B. doesn't often sit down at work.
- C. never uses a computer.
- **D.** usually works at the weekend.
- E. never works at the weekend.

1	2	3	4

Language functions

- 2 (1.33) Usłyszysz dwukrotnie cztery wypowiedzi (1–4). Do każdej z nich dobierz właściwą reakcję (A–E). Zapisz odpowiedzi w zeszycie. Uwaga! Jedna reakcja została podana dodatkowo i nie pasuje do żadnej wypowiedzi.
 - A. No, but I make it on Saturday and Sunday.
 - B. Sure, no problem.
 - C. That's a great help.
 - D. Well, I don't mind it.
 - E. Oh, yes. Can you put the food in the fridge, please?

1	2	3	4
<u>Ei</u>			<u> Ei</u>

- 3 Do każdej z opisanych sytuacji (1–2) wybierz właściwą reakcję. Wybierz literę A, B albo C. Zapisz właściwe pytania w zeszycie.
 - 1 Chcesz się dowiedzieć, czy twój nowy kolega musi dojeżdżać do szkoły autobusem.
 - A. Do you go to school on the bus?
 - B. Do you have to go to school on the bus?
 - C. Do you like going to school on the bus?
 - Twój wujek z Anglii jest hydraulikiem. Jak zapytasz go, czy lubi swoją pracę?
 - A. Do you want to be a plumber?
 - B. Do you like plumbers?
 - C. Do you like being a plumber?

Reading

4 Przeczytaj teksty. W zadaniach 1–2 z podanych odpowiedzi wybierz właściwą, zgodną z treścią tekstów. Zapisz odpowiedzi w zeszycie.

Fresh clean clothes every time!



Works with any type of washing machine, new or old.

Just put a Washing Machine Ball

in every wash – and your clothes – look new!



No more expensive washing powder for your clothes.

Amazing results with no washing powder!



Washing Machine Balls clean your clothes the 21st century way!

In your supermarket now!

- 1 This text
 - A. gives instructions for your new washing machine.
 - B. advertises a new way of washing clothes.
 - **C.** shows the best types of washing powder.

Car Boot Sale

Where:

Ducklingford Park

When:

Sunday 20th July



Do you want to sell anything?

• Arrive at 8:00 am

Please note: You must not sell any food – but you can bring your own food for you and your family.

Do you want to buy anything?

Arrive at 10:00 am

There will be a stall for coffee, tea and soft drinks.

No food stalls are allowed!

- 2 What can you do at the car boot sale?
 - A. buy food and drink tea
 - B. buy and sell food
 - C. eat food and drink coffee.



Use of English

Przeczytaj tekst. Wybierz poprawne uzupełnienie luk 1–4. Wybierz literę A, B albo C. Zapisz odpowiedzi w zeszycie.



Visiting Brainytown

The centre of Brainytown has some fine buildings. The old town hall is about 150 years old. It's got a café with some very good cakes and comfortable Laboration. It has the original heaters from the 1870s. They're very beautiful, but unfortunately they don't work well, so you Laboration wear thick clothes in winter! The old warehouse is now a market for top quality cushions, rugs and Laboration for your living room. Finally, do you like Laboration photos of buildings? If so, the amazing, new recycling centre is a favourite spot for photographers.

- 1 A. bookcases B. sofas C. mirrors
 2 A. has to B. have to C. have got
 3 A. curtains B. dishwashers C. taps
 4 A. take B. takes C. taking
- 6 Uzupełnij zdania 1-6. Zastosuj w odpowiednich formach – wyrazy podane w nawiasach. Jeśli jest to konieczne, dodaj inne wyrazy. <u>Uwaga!</u> W każdą lukę możesz wpisać <u>maksymalnie trzy</u> <u>wyrazy</u>. Zapisz odpowiedzi w zeszycie.
 - 1 My friend (love, fix) ____ things.
 - 2 My grandmother (**not like**, **use**) _____ a computer.
 - 3 My father (**do up**) _____ the living room right now.
 - 4 We (paint) ____ the kitchen next week.
 - 5 I (**not have**) ____ wash the dishes at home.
 - I take the bus to school but this week (walk) _____ to school.

- 7 Przetłumacz na język angielski fragmenty podane w nawiasach. Wymagana jest pełna poprawność ortograficzna. <u>Uwaga!</u> W każdą lukę możesz wpisać <u>maksymalnie trzy wyrazy</u>. Zapisz odpowiedzi w zeszycie.
 - 1 My sister (*nie musi*) to work on Saturday.
 - 2 I (nie znoszę opiekować się) ____ animals.
 - 3 My father (*prawie w ogóle nie ogląda*) ______ television.
 - 4 My grandmother and grandfather (*kupują*)

 ______ a new house next month.
 - 5 Why are you (wyłączasz) _____ the radiator?
 - 6 My cousin (*nigdy nie musi*) ____ make his bed.
 - 7 ('ve got a test on Friday, so (*uczę się*) ______ a lot this week.
 - 8 My mother (*zazwyczaj wstaje*) <u></u>at 6:30.
- Przeczytaj opis ilustracji. Uzupełnij każdą lukę (1–4) jednym wyrazem, tak aby powstał tekst zgodny z ilustracją. Zapisz odpowiedzi w zeszycie.



There are two people in this photo. The woman is on the left and the man is on the _____.

The woman has long _____ and the man has a beard. They work as 3_____ and they are wearing helmets in case they have an accident. They are building a 4_____ across a river.